Earthquake Safety & Emergency Response Bond Program Fireboat Station 35 at Pier 22½

Presentation to
San Francisco Fire Commission
October 13, 2021

Agenda

- 1. ESER Bond Program Overview
- 2. Fireboat Station 35 Project Overview
- 3. Budget Status
- 4. Schedule Status
- 5. Remaining Activities





ESER BACKGROUND – 2010 ESER BOND

\$412.3M General Obligation (G.O.) Bond authorized in June 2010 with approval by 79% of voters

• Public Safety Building¹ \$243M

Emergency Firefighting Water System \$102.4M

Neighborhood Fire Stations \$64M

¹ Includes SFPD Headquarters, Southern Station, Fire Station 4, and Historic Fire Station 30 (Arson Task Force)













ESER BACKGROUND – 2014 ESER BOND

\$400M General Obligation (G.O.) Bond authorized in June 2014 with approval by 79% of voters

•	Neighborhood Fire Stations	\$85M
---	----------------------------	-------

- Emergency Firefighting Water System \$55M
- District Police Stations and Infrastructure \$30M
- Motorcycle Police and Crime Lab \$165M
- Medical Examiner Facility \$65M















ESER BOND PROGRAM TRANSPARENCY AND ACCOUNTABILITY



#safeguardingSF



Home

ESER 2020

ESER 2014

ESER 2010

More Information

Earthquake Safety and Emergency Response (ESER) is San Francisco's bond program to strategically address critical public safety needs in the City. The program identifies seismic improvements and upgrades to City-owned facilities that are needed to help safeguard San Francisco.

The third phase of the ESER bond program was approved by voters with 82 percent approval during the March 2020 election. ESER 2020 will continue the work of the previous two ESER bonds that were overwhelmingly approved by voters in 2010 and 2014.

ESER 2010 and 2014 funded improvements to neighborhood fire stations, district police stations and the Emergency Firefighting Water System. They also funded construction of new facilities such as the Office of the Chief Medical Examiner (Hunter's Point), the Public Safety Building (Mission Bay), Fire Station No. 16 (Marina District), and Fire Station No. 5 (Fillmore District).



Status Reports

https://www.sfearthquakesafety.org/eser-reports.html

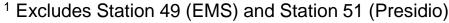
- Monthly: 12/2010 6/2014
- Quarterly (CGOBOC & Client Departments): Jan-March 2011
 April-June 2021
- Accountability Reports: ALL ESER Bond Sales
- Presentations:
 - Board of Supervisors
 - Capital Planning Committee
 - Fire Commission



ESER NEIGHBORHOOD FIRE STATIONS COMPONENT

2010 and 2014 ESER G.O. Bonds have provided \$149M in funding for capital improvements at all 43¹ Fire Stations in San Francisco.

- Seismic Improvement² Stations 5 and 16, Fireboat Station 35, Pier 26 Interim Fireboat Berths
- Comprehensive Renovations Stations 36 and 44
- Focused Scope Program
 - Roof Replacement 23 Stations
 - Exterior Envelope Improvements 20 Stations
 - Shower Restorations 14 Stations
 - Emergency Generator Replacements 10 Stations
 - Apparatus Bay Door Replacements 35 Stations
 - Security Access Control Upgrades 38 Stations
- Emergency Project Station 48 (Treasure Island)









ESER BACKGROUND – 2020 ESER BOND

\$628.5M General Obligation (G.O.) Bond authorized in March 2020 with approval by 81% of voters

•	Neighborhood Fire Stations and	\$275M
	Support Facilities	

Emergency Firefighting Water System \$153.5M

 District Police Stations and Support Facilities

Disaster Response Facilities \$70M

• DEM 9-1-1 Call Center \$9M















FIREBOAT STATION 35 AT PIER 22 ½



PIER 22½ AND FORMER FINGER PIERS





KEY PROJECT CHARACTERISTICS

- Regulatory Agencies Having Jurisdiction
 - Bay Conservation and Development Commission (BCDC)
 - Design Review Board (DRB)
 - US Army Corps of Engineers
 - SF Bay Regional Water Quality Control Board
 - US Fish & Wildlife Services
 - National Marine Fisheries Service
 - State Historic Preservation Officer
 - SF Planning
 - Port Building
- Community Advisory Groups & Committees
 - Fire Commission
 - Port Commission
 - Central Waterfront Advisory Group (CWAG)
 - Waterfront Design Advisory Committee (WDAC)
- National Register-listed Embarcadero Historic District and City Landmark #225











PROJECT DELIVERY MODEL – DESIGN-BUILD

Design Criteria Package: 2015-2017 Participants in development of design criteria package:

- SFFD ADC Ken Lombardi
- Public Works
- Port of San Francisco
- Mary McGrath Architects (Fireboat Station Specialty Architect)
- GHD Inc. (Civil, Mechanical, Electrical, Plumbing Engineering)
- Mott MacDonald (Marine & Coastal Engineering)

RFQ: Aug 2016 – Nov 2016 Submittals received:

- 1. Nibbi Brothers | Perkins+Will
- 2. Overaa/Dutra, JV
- 3. Plant and TEF+Kuth Ranieri
- 4. Swinerton-Power, JV
- 5. Turner

RFP: Feb 2017 – May 2017

- Shortlisted Teams Invited to Participate in RFP Step 1 – Design Competition
 - 1. Overaa/Dutra, JV
 - 2. Plant and TEF+Kuth Ranieri, JV
 - 3. Swinerton-Power, JV
- One submittal received during RFP Step 2
 - Technical & Price Proposal
 - 1. Swinerton-Power, JV



NTP to Swinerton-Power, JV: Oct. 10, 2017

CURRENT PROJECT BUDGET OVERVIEW

	Budget	Appropriation	Expenditures ¹	Encumbrance	Balance
Design-Build Contract ²	44,073,274	44,073,274	41,005,395	2,224,879	843,000
SFAC Art Enrichment ³	1,046,131	1,006,839	417,068	231,616	358,155
RPD Green Infrastructure	217,215	217,215	39,431	0	177,784
Project Controls	5,134,362	5,173,654	4,405,131	593,722	174,802
Total	50,470,982	50,470,982	45,867,024	3,050,217	1,553,741

¹ Expenditures per PeopleSoft as of 09-30-2021



² Design-Build Contract inclusive of Change Order #15, currently being executed

³ \$39K of Art Enrichment included in D-B Contract

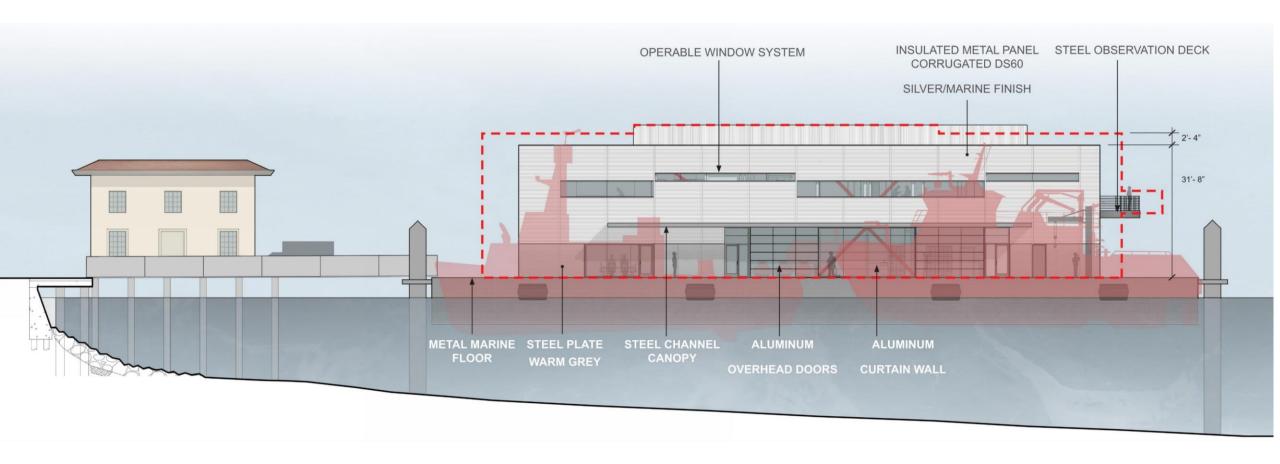
Date of Approval	Budget	Notes
December 8, 2016	\$37,848,277	Per MOU signed by Fire Chief and PW Director in December 2016
August 2017	\$39,949,643 (+\$2,101,366)	Budget increase to ensure bidder solicitation during Design-Builder procurement
July 23, 2018	\$40,540,460 (+590,816)	Additional Public Art Funds
May 21, 2020	\$43,740,460 (+\$3,200,000)	 BCDC Building Design Changes – \$500K Structural Repairs to North & South Aprons – \$1M Bay Fill Mitigation at Pier 70, Wharf 8 – \$1.3M Green Infrastructure Project at Marina Green Parking Lot – \$400K
September 28, 2020	\$48,117,858 (+\$4,377,398)	Former President Steel Tariffs – \$3.5M BCDC • Unforeseen Conditions during North & South Apron Work – \$900K
September 28, 2020	\$48,298,474 (+\$180,616)	FIR Transfer FF&E Funds for Additional Department of Technology Items
April 20, 2021	\$49,477,339 (+\$1,178,865)	Permanent Power Construction for PG&E Redesign at 3 Locations – \$1.2M
Emerging Costs	\$50,470,982 (+\$993,644)	Pending Change Orders and Project Controls



Date of Approval	Budget	Notes
December 8, 2016	\$37,848,277	Per MOU signed by Fire Chief and PW Director in December 2016
August 2017	\$39,949,643 (+\$2,101,366)	Budget increase to ensure bidder solicitation during Design-Builder procurement
July 23, 2018	\$40,540,460 (+590,816)	Additional Public Art Funds
May 21, 2020	\$43,740,460 (+\$3,200,000)	 BCDC Building Design Changes – \$500K Structural Repairs to North & South Aprons – \$1M Bay Fill Mitigation at Pier 70, Wharf 8 – \$1.3M Green Infrastructure Project at Marina Green Parking Lot – \$400K
September 28, 2020	\$48,117,858 (+\$4,377,398)	Former President Steel Tariffs – \$3.5M BCDC • Unforeseen Conditions during North & South Apron Work – \$900K
September 28, 2020	\$48,298,474 (+\$180,616)	FIR Transfer FF&E Funds for Additional Department of Technology Items
April 20, 2021	\$49,477,339 (+\$1,178,865)	Permanent Power Construction for PG&E Redesign at 3 Locations – \$1.2M
Emerging Costs	\$50,470,982 (+\$993,644)	Pending Change Orders and Project Controls



BCDC BUILDING DESIGN CHANGES



SOUTH ELEVATION



Date of Approval	Budget	Notes
December 8, 2016	\$37,848,277	Per MOU signed by Fire Chief and PW Director in December 2016
August 2017	\$39,949,643 (+\$2,101,366)	Budget increase to ensure bidder solicitation during Design-Builder procurement
July 23, 2018	\$40,540,460 (+590,816)	Additional Public Art Funds
May 21, 2020	\$43,740,460 (+\$3,200,000)	 BCDC Building Design Changes – \$500K Structural Repairs to North & South Aprons – \$1M Bay Fill Mitigation at Pier 70, Wharf 8 – \$1.3M Green Infrastructure Project at Marina Green Parking Lot – \$400K
September 28, 2020	\$48,117,858 (+\$4,377,398)	Former President Steel Tariffs – \$3.5M BCDC • Unforeseen Conditions during North & South Apron Work – \$900K
September 28, 2020	\$48,298,474 (+\$180,616)	FIR Transfer FF&E Funds for Additional Department of Technology Items
April 20, 2021	\$49,477,339 (+\$1,178,865)	Permanent Power Construction for PG&E Redesign at 3 Locations – \$1.2M
Emerging Costs	\$50,470,982 (+\$993,644)	Pending Change Orders and Project Controls



BCDC PUBLIC ACCESS IMPROVEMENTS – STRUCTURAL REPAIRS TO NORTH AND SOUTH APRONS





Structural Repairs at North Apron Reconstructed Pile Caps & New Steel Beams & Girders

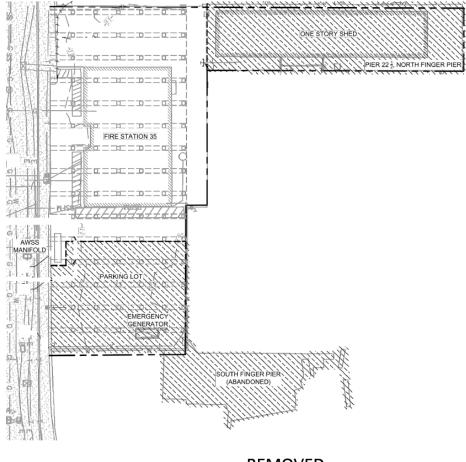
Structural Repairs at South Apron New & Reconstructed Pile Caps, Deck & Girders



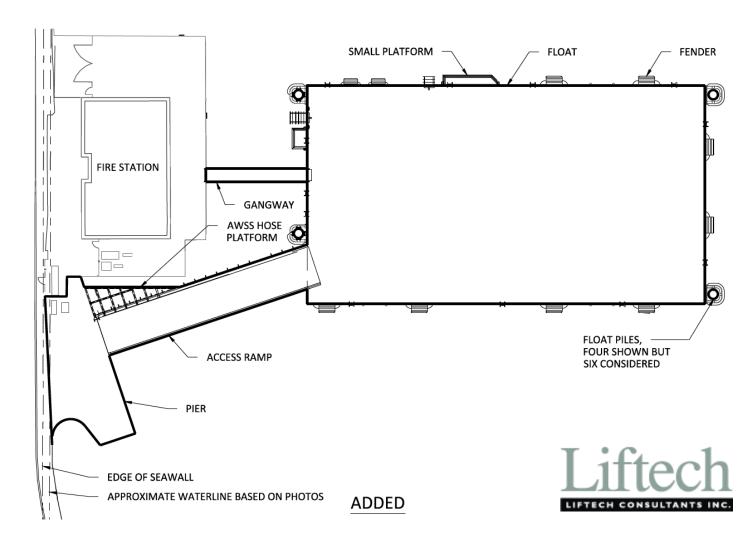
Date of Approval	Budget	Notes
December 8, 2016	\$37,848,277	Per MOU signed by Fire Chief and PW Director in December 2016
August 2017	\$39,949,643 (+\$2,101,366)	Budget increase to ensure bidder solicitation during Design-Builder procurement
July 23, 2018	\$40,540,460 (+590,816)	Additional Public Art Funds
May 21, 2020	\$43,740,460 (+\$3,200,000)	 BCDC Building Design Changes – \$500K Structural Repairs to North & South Aprons – \$1M Bay Fill Mitigation at Pier 70, Wharf 8 – \$1.3M Green Infrastructure Project at Marina Green Parking Lot – \$400K
September 28, 2020	\$48,117,858 (+\$4,377,398)	Former President Steel Tariffs – \$3.5M BCDC • Unforeseen Conditions during North & South Apron Work – \$900K
September 28, 2020	\$48,298,474 (+\$180,616)	FIR Transfer FF&E Funds for Additional Department of Technology Items
April 20, 2021	\$49,477,339 (+\$1,178,865)	Permanent Power Construction for PG&E Redesign at 3 Locations – \$1.2M
Emerging Costs	\$50,470,982 (+\$993,644)	Pending Change Orders and Project Controls



BCDC MITIGATION MEASURE - BAY FILL










BCDC MITIGATION MEASURE – DEMOLITION OF PIER 70, WHARF 8





Dilapidated Pier 70, Wharf 8

Demolition of Pier 70, Wharf 8



Date of Approval	Budget	Notes
December 8, 2016	\$37,848,277	Per MOU signed by Fire Chief and PW Director in December 2016
August 2017	\$39,949,643 (+\$2,101,366)	Budget increase to ensure bidder solicitation during Design-Builder procurement
July 23, 2018	\$40,540,460 (+590,816)	Additional Public Art Funds
May 21, 2020	\$43,740,460 (+\$3,200,000)	 BCDC Building Design Changes – \$500K Structural Repairs to North & South Aprons – \$1M Bay Fill Mitigation at Pier 70, Wharf 8 – \$1.3M Green Infrastructure Project at Marina Green Parking Lot – \$400K
September 28, 2020	\$48,117,858 (+\$4,377,398)	Former President Steel Tariffs – \$3.5M BCDC • Unforeseen Conditions during North & South Apron Work – \$900K
September 28, 2020	\$48,298,474 (+\$180,616)	FIR Transfer FF&E Funds for Additional Department of Technology Items
April 20, 2021	\$49,477,339 (+\$1,178,865)	Permanent Power Construction for PG&E Redesign at 3 Locations – \$1.2M
Emerging Costs	\$50,470,982 (+\$993,644)	Pending Change Orders and Project Controls



WATER BOARD MITIGATION MEASURE -OFF-SITE STORMWATER TREATMENT – MARINA GREEN BIOSWALE





LOCATION MAP MARINA GREEN MARINA GREEN DR., SAN FRANCISCO, CA 94123



Date of Approval	Budget	Notes
December 8, 2016	\$37,848,277	Per MOU signed by Fire Chief and PW Director in December 2016
August 2017	\$39,949,643 (+\$2,101,366)	Budget increase to ensure bidder solicitation during Design-Builder procurement
July 23, 2018	\$40,540,460 (+590,816)	Additional Public Art Funds
May 21, 2020	\$43,740,460 (+\$3,200,000)	 BCDC Building Design Changes – \$500K Structural Repairs to North & South Aprons – \$1M Bay Fill Mitigation at Pier 70, Wharf 8 – \$1.3M Green Infrastructure Project at Marina Green Parking Lot – \$400K
September 28, 2020	\$48,117,858 (+\$4,377,398)	Former President Steel Tariffs – \$3.5M BCDC • Unforeseen Conditions during North & South Apron Work – \$900K
September 28, 2020	\$48,298,474 (+\$180,616)	FIR Transfer FF&E Funds for Additional Department of Technology Items
April 20, 2021	\$49,477,339 (+\$1,178,865)	Permanent Power Construction for PG&E Redesign at 3 Locations – \$1.2M
Emerging Costs	\$50,470,982 (+\$993,644)	Pending Change Orders and Project Controls



FORMER PRESIDENT STEEL TARIFF

 Steel Tariff enacted March 18, 2018, imposed a \$3.5 MILLION cost impact to project – the single largest cost impact

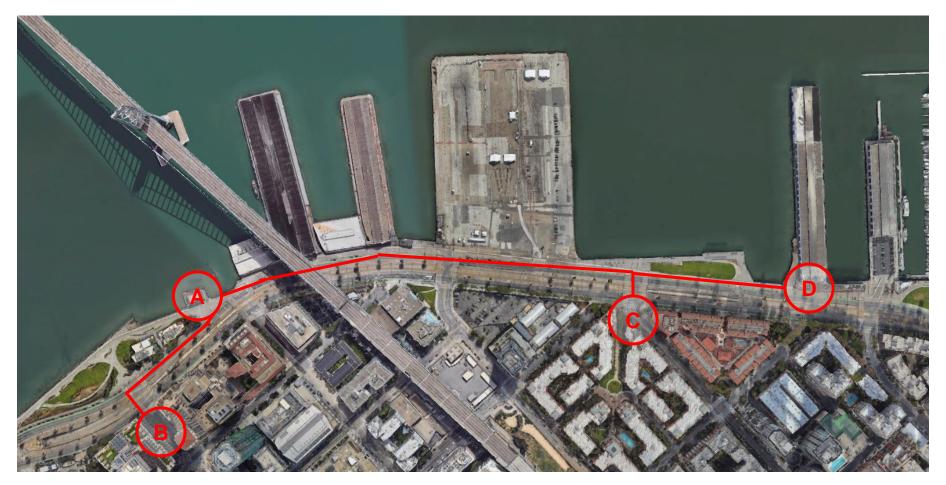




Date of Approval	Budget	Notes							
December 8, 2016	\$37,848,277	Per MOU signed by Fire Chief and PW Director in December 2016							
August 2017	\$39,949,643 (+\$2,101,366)	Budget increase to ensure bidder solicitation during Design-Builder procurement							
July 23, 2018	\$40,540,460 (+590,816)	Additional Public Art Funds							
May 21, 2020	\$43,740,460 (+\$3,200,000)	 BCDC Building Design Changes – \$500K Structural Repairs to North & South Aprons – \$1M Bay Fill Mitigation at Pier 70, Wharf 8 – \$1.3M Green Infrastructure Project at Marina Green Parking Lot – \$400K 							
September 28, 2020	\$48,117,858 (+\$4,377,398)	Former President Steel Tariffs – \$3.5M BCDC • Unforeseen Conditions during North & South Apron Work – \$900K							
September 28, 2020	\$48,298,474 (+\$180,616)	FIR Transfer FF&E Funds for Additional Department of Technology Items							
April 20, 2021	\$49,477,339 (+\$1,178,865)	Permanent Power Construction for PG&E Redesign at 3 Locations – \$1.2M							
Emerging Costs	\$50,470,982 (+\$993,644)	Pending Change Orders and Project Controls							



PG&E RE-DESIGN — POINT-OF-CONNECTION FOR PERMANENT POWER



A: Pier 221/2

• Two (2) new vaults

B: Folsom St. at the **Embarcadero**

One (1) new vault

C: Delancey St. at the **Embarcadero**

• One (1) new vault

D: Pier 38 on Embarcadero **Promenade**

• One (1) new vault





PG&E RE-DESIGN — POINT-OF-CONNECTION FOR PERMANENT POWER





New PG&E Electrical Vault at Pier 221/2

Trenching, Backfill, and Street Restoration at Folsom Street Location



DESIGN-BUILDER'S CONTRACT SUMMARY

• Original Contract Amount: \$31,816,204

Approved Change Orders: \$11,414,070

Revised Contract Amount: \$43,230,274

• Pending Change Order: \$843,000

Projected Final Contract Amount: \$44,073,274



Extraordinary Change Orders:

• Steel Tariffs, AHJ Mitigation Measures, PG&E Re-Design \$8,777,398

Conventional Change Orders:

Remaining approved

\$2,636,672 or 8% of Original Contract Amount¹



¹ Industry standard range for Change Orders is 10-14% (source: Associated General Contractors of America)

NEGOTIATED DESIGN-BUILD CONTRACT CHANGE ORDERS

CO#	Amount Submitted by		
CO#	Design-Build Entity (DBE)	Amount Approved	Savings
01	\$174,087	\$79,626	\$(94,461)
02	\$448,164	\$408,334	\$(39,830)
03	\$95,010	\$95,010	\$0
04	\$1,383,435	\$1,375,054	\$(8,381)
05	\$126,680	\$0	\$(126,680)
06	\$71,387	\$22,169	\$(49,218)
07	\$3,228,131	\$3,228,131	\$0
08	\$2,804,178	\$1,420,629	\$(1,383,549)
09	\$3,094,272	\$2,659,642	\$(434,630)
10	\$329,157	\$301,975	\$(27,182)
11	\$546,203	\$402,319	\$(143,884)
12	\$590,305	\$570,855	\$(19,450)
13	\$2,621,667	\$1,165,711	\$(1,455,956)
14	\$0	\$0	\$0
15	\$(34,418)	\$ (315,384)	\$(280,966)
	\$15,478,257	\$11,414,070	\$(4,064,187)



IMPACTS TO SCHEDULE

TASK TITLE	SUBSTANTIAL	DURATION	2017		2018 2019		2020			2021				2022							
IASK IIILE	COMPLETION	DUKATION	Q4	Q1	Q2	Q3	Q4	Q1	Q2	Q3	Q4	Q1	Q2	Q3	Q4	Q1	Q2	Q3	Q4	Q1	Q2
Design-Build Contract																					
Original	9/29/20	1,086	k							R											
Revision #1 - Building Design Revisions (BCDC)	10/29/20	+30																			
Revision #2 - Additional Design Revisions (BCDC)	12/9/20	+41																			
Revision #3 - Additional Public Access (BCDC)	2/5/21	+58									NTP	onstru	ction Ph	ase 9/3	3/19						
Revision #4 - PG&E Redesign	11/2/21	+270		NTP D	esign Pl	nase 10/	10/17														
Revision #5 - Coordination with PG&E Crews (pending)	12/30/21	+58																			



BALANCE OF ACTIVITIES TO ACHIEVE SUBSTANTIAL COMPLETION / MOVE-IN

(Source: Swinerton-Power schedule update, October 7, 2021)

Activity	Completion Date
Permanent Power (PG&E)	October 21
Elevators (State Inspection)	November 8
Embarcadero UtilitiesGas (PG&E)	November 9
Building Systems (Final Connections)	November 29
Building Commissioning	December 6
Final Inspections	December 30
Substantial Completion / Move-In (TBD)	December 30
Final Completion	February 9



FIREBOAT STATION 35 AT PIER 22½





View of Floating Fireboat Station 35 from Embarcadero (South Perspective)

Rescue Bay and Bosun's Bay on Level 1



FIREBOAT STATION 35 AT PIER 22½





Kitchen and Dining Area on Level 2

View from Day Room on Level 2





Project website: www.sfearthquakesafety.org/fireboatstation35

More information: Charles Higueras, ESER Program Manager

Charles. Higueras@sfdpw.org

M. Magdalena Ryor, Project Manager Magdalena.Ryor@sfdpw.org

