H3L1 Academy Class #23



SFFD EMS AND COMMUNITY PARAMEDICINE

FIRE COMMISSION REPORT MAY 2023

DEPUTY CHIEF SANDY TONG

EMS DIVISION

Assistant Deputy Chief Niels Tangherlini May 2023

OPERATIONS

- The EMS Division averaged 344 calls per day. This represents a slight decrease from April. Only one day saw call demand over 400.
- Time on task for ambulances was approximately 92 minutes, which is consistent with April. As previously noted, time on task for ambulances includes response, on scene, transport, and patient turnover times. Time on task for SFFD ambulances have seen significant increases in the last decade related to increased traffic congestion and delays at hospitals. The EMS Division will continue to advocate for improvements in patient distribution and communication with hospitals along with additional EMS resources aimed at ensuring ambulances are available despite increasing demand and time on task.
- The EMS Division market share rose to approximately 79% for the month of May. This represented an increase over April and a 3% increase from March but was still below the 85% high in November 2022. The goal of the EMS Division is to be at a market share of at least 80%.
- Data from the EMS Division's CQI section revealed that Narcan use for this quarter has already matched that for 2020, a year that was noted for its high rate of overdose reversals and deaths. The quarter still has almost a month left in it and each previous quarter of 2023 has seen record use of Narcan. The overdose death rate for San Francisco is on pace to see over 800 people die from overdoses, mostly related to the ongoing opioid crisis. The mortality rate would be much higher without the prompt and effective care of the EMS Division. The EMS Division is taking a leadership role in formulating improved access to substance abuse treatment for people suffering from opioid use disorder.
- On Friday May 19th the Department graduated a class of 16 new H3 L1s. The EMS Division looks forward
 to having more EMTs to partner with paramedics on our ambulances. Six of the graduating EMTs were
 also City EMT graduates and 9910 interns.
- The Department also saw its latest cohort of 9910 interns begin at Station 49 on May 27th. These 8 City EMT graduates will join an ambulance crew for 500 hours, which will provide them an opportunity to build EMS experience and fulfill the minimum requirement for field experience required to get hired as an H3 L1. We hope to see many of these interns in future recruit classes. To date all our 9910 interns have come from the City EMT program, which provides initial EMT education through the City EMT program aimed at increasing equity in both fire and EMS workforces. City EMT graduated its latest group of EMT students on May 30th.
- May 21st 26th was EMS Week. This weeklong celebration was created to highlight the work of EMTs, paramedics, and community paramedics across the nation. The week saw daily lunches at Station 49 provided by the EMS Officer's Association, CD1 CD2 and CD3, the United Fire Service Women, Los Bomberos, Local 798, and the Credit Union. Members of both the EMS and CP Divisions also received T-shirts, coffee cards, and chair massages. A special thanks goes to the EMS Division CQI team, particularly Captain Emily Anderson who worked tirelessly to arrange events and food. On May 23rd the Local EMS Agency hosted an awards ceremony to highlight the efforts of EMS providers. From the EMS Division, Paramedic Nicholas Koo was awarded the Field Provider of the Year, and Scott Wagness received the Raymond Lim Excellence in EMS Award.
- During EMS week, the EMS Division hosted the Command Staff, the Fire and Arts Commissions, and multiple dignitaries, including Mayor London Breed, for the official dedication of the Station 49 gates and fences. Artist Michael Bartalos created the artwork that represents and honors the work of the Department's EMTs, paramedics, and first responders.

NOTABLE ACTIVITIES

Everyday members of the EMS Division provide lifesaving care and support to the citizens and visitors to the City and County of San Francisco. This may include restarting the heart of a cardiac arrest victim, relieving pain from a broken bone, or simply assuring someone with a kind word or warm blanket. Each is notable in some way, but here are several examples of some of the care being provided by the EMS Division. This month highlights some of the true life and death situations our crews encounter and manage.


- 1. On May 3rd E01, M62, and RC1 responded to a witnessed cardiac arrest. On scene crews found a male patient who had been treated with CPR and an AED. The patient was found awake and talking after bystanders used the AED to shock the patient.
- 2. On May 7th E08, M75, and RC1 treated and transported a 47-year-old male who went into cardiac arrest while at work. Despite the best efforts of our crews, he expired in the ED.
- 3. On May 11th E31, M30, and RC2 treated a 73-year-old cardiac arrest victim. Crews were able to obtain return of spontaneous circulation (ROSC) and transport the patient to San Francisco General Hospital where he is still an in-patient.
- 4. On May 16th M89 and RC2 responded along with other units to a Bay Rescue. Crews aggressively treated a 30-year-old male in cardiac arrest after being pulled from the water. Despite the best efforts of our crews the patient succumbed to anoxic brain injuries and expired in the ICU.

PHOTOS

Taco Tuesday during EMS Week



Crews enjoying one of the meals provided each day during EMS week.



9910 Cohort



Paramedic Nicholas Koo receiving the award for EMS field provider of the year.



Paramedic Scott Wagness receiving the Raymond Lim Excellence in EMS award.

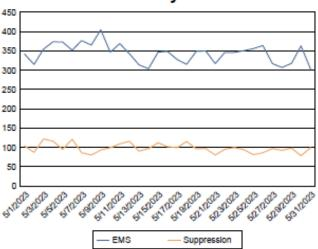


SFFD ACTIVITY SUMMARY – May 2023

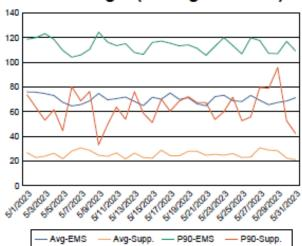
SFFD Activity Summary From 05/01/2023 To 05/31/2023

Call Date	EMS Calls S	Suppression Calls	Total Calls	EMS Call Avg. (Min)	Transport Avg. (Min)	Suppression Avg. (Min)	EMS S P90 (Min)	uppression P90 (Min)
05/01/2023	342	104	446	75.96	95.46	26.54	118.68	73.64
05/02/2023	315	87	402	75.80	97.06	22.69	119.93	63.30
05/03/2023	355	122	477	74.59	96.28	23.79	123.38	53.05
05/04/2023	374	116	490	73.05	93.78	26.21	118.60	61.48
05/05/2023	373	95	468	67.54	90.51	21.70	109.61	44.56
05/06/2023	352	121	473	64.54	86.55	27.90	104.16	80.13
05/07/2023	377	86	463	65.63	86.45	30.50	106.00	68.68
05/08/2023	365	80	445	68.64	91.16	28.52	110.53	76.19
05/09/2023	405	93	498	74.77	97.41	24.55	124.39	33.05
05/10/2023	347	99	446	69.51	91.79	23.66	116.37	49.50
05/11/2023	369	109	478	70.56	89.52	26.38	113.50	63.74
05/12/2023	343	116	459	71.80	90.98	21.57	115.09	53.71
05/13/2023	314	90	404	68.34	87.05	26.31	107.97	76.16
05/14/2023	304	97	401	64.86	85.84	22.68	106.46	58.66
05/15/2023	347	112	459	71.70	93.58	22.23	116.17	51.15
05/16/2023	349	102	451	70.05	94.02	28.68	117.25	70.10
05/17/2023	328	99	427	75.07	93.83	24.14	115.53	60.29
05/18/2023	315	115	430	69.85	92.54	24.07	113.33	68.40
05/19/2023	349	96	445	71.31	91.09	27.69	114.19	72.19
05/20/2023	350	97	447	66.35	89.70	27.85	111.39	67.26
05/21/2023	317	80	397	64.65	85.80	24.54	105.64	67.33
05/22/2023	346	95	441	72.17	92.76	25.35	113.02	53.68
05/23/2023	346	99	445	73.23	95.28	24.54	120.08	59.79
05/24/2023	351	94	445	68.76	91.01	25.95	113.47	71.63
05/25/2023	356	81	437	68.12	89.27	22.76	106.80	52.52
05/26/2023	364	86	450	73.09	95.05	23.04	119.80	55.63
05/27/2023	317	97	414	69.13	91.52	30.50	117.68	79.53
05/28/2023	307	92	399	65.55	86.86	28.76	107.18	78.95
05/29/2023	318	98	416	67.37	86.03	28.19	107.09	95.80
05/30/2023	363	78	441	68.51	91.44	22.27	117.00	52.66
05/31/2023	303	99	402	71.33	89.19	20.87	109.29	42.27





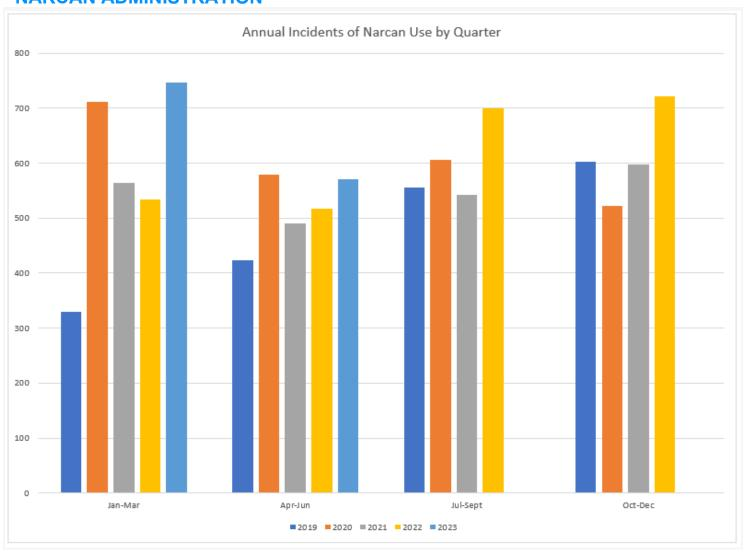
Call Length (Average and P90)



San Francisco Fire Department Incident Distribution - Individuals Experiencing Homelessness (Last 6 Months)

		No)	Ye	s	Total
EMS6	2022/12	71	50%	71	50%	142
	2023/01	74	59%	52	41%	126
	2023/02	64	44%	83	56%	147
	2023/03	86	51%	83	49%	169
	2023/04	93	56%	74	44%	167
	2023/05	118	58%	87	42%	205
Fire Incidents	2022/12			91		91
	2023/01			87		87
	2023/02			80		80
	2023/03			91		91
	2023/04			80		80
	2023/05			62		62
Medical Incidents	2022/12	6,049	79%	1,652	21%	7,701
	2023/01	5,889	78%	1,673	22%	7,562
	2023/02	5,245	78%	1,508	22%	6,753
	2023/03	5,548	75%	1,803	25%	7,351
	2023/04	5,439	77%	1,646	23%	7,085
	2023/05	5,487	79%	1,489	21%	6,976
	2023/06	3	75%	1	25%	4

NARCAN ADMINISTRATION



	Jan-Mar	Apr-Jun	Jul-Sept	Oct-Dec	Annual Total
2019	329	423	555	602	1909
2020	711	579	605	522	2417
2021	564	490	542	597	2193
2022	533	517	699	721	2470
2023	747	570	0	0	1317

COMMUNITY PARAMEDICINE DIVISION

Assistant Deputy Chief Simon Pang May 2023

Program Overview and Timeline

Program	Service Population	Launch Date	Full Implementation
EMS-6	Frequent 911 users	January 31, 2016	
Street Crisis	Community members	November 30, 2020	7 th team added May
Response Team	in behavioral crisis &		28, 2022 (EMD on
	requiring well-being		June 22, 2022)
	checks		
			SWRT reconfigured
			March 4, 2023
Street Overdose	Overdose response	August 2, 2021	2 nd team added June
Response Team			27, 2022

Community Paramedicine Division Highlights

- CA Assembly Select Committee on Fentanyl Testimony: Section Chief Mason spoke in front of the
 California State Assembly, providing witness testimony to the Select Committee on Fentanyl, Opioid
 Addiction, and Overdose Prevention. Chief Mason spoke on the impacts of the fentanyl crisis on first
 responders & 911-systems and shared with the assembly members evidence-based best practices that
 counties can implement.
- SF Emergency Medical Service Agency 2023 EMS Awardees: Community Paramedicine Division members Captain Chris Couch (EMS-6) and Section Chief Mason received the Community Paramedicine Provider of the Year & EMS Systems Mary Magocsy Excellence in EMS and Disaster Leadership awards, respectively.
- Data Analyst Selection: An experienced analyst has formally accepted the position and we are looking forward to onboarding them in early July. This position will support the data needs of the CP Division and allow for enhanced internal and external reporting, increased data collaboration with partner agencies, and enhanced insights into our work.
- Community Paramedicine Training Cohort 5: Cohort 5 began Monday, May 22nd, with 10 experienced paramedics. These members are receiving 6 weeks of intensive didactic and clinical training and will be our first cohort to attempt the IBSC Community Paramedic Certification Exam. This exam is now required by state regulations and we will be supporting all members of the Division in achieving this new certification.
- Community Paramedicine Speaker Series: Dr. Chris Wright shared her knowledge with the CP Division as the May speaker in our ongoing series. Dr. Wright serves as the Department of Public Health's Assistant Outpatient Treatment (AOT) Program Manager and has a long history of working with clients with severe mental illness, complex trauma, substance use, and poverty. The CP Division, especially our EMS-6 team, has long worked closely with Dr. Wright and the team at AOT to coordinate care for individuals with severe mental illness. Dr. Wright spoke on current forms of conservatorship available in San Francisco, with a particular focus on the process of involuntary mental health holds, community conservatorship, and assisted outpatient treatment (AOT, aka Laura's Law).

EMS-6

Operational period: 5/1/2023 - 5/30/2023

Total encounters: 348

Average encounters per day: 11.6

Average connection rate to resource: 32%

Utilization changes of top 20 utilizers engaged by EMS-6 from month before the operational period to current: -31%

Encounter Type	Previous	Current
Outreach	180	146
Consult	161	127
911 - EMS6 special call	40	36
911 - EMS6 self-assigned	25	28
Case Conference	9	10
Conservator Show of Support	1	1
	416	348

Resource	Referrals Offered	Connections Made	Connection Rate
Shelter - Long Term	1	1	100%
Sobering Center	13	8	62%
Psychiatric Services	7	3	43%
Social Services	8	3	38%
Shelter - Short Term	6	1	17%
Substance/Dual Diagnosis Treatment	8	1	13%
Clinic	7	0	0%
Joe Healy Detox	3	0	0%
Homeless Outreach Team	0	0	0%
Homeward Bound	0	0	0%
Hummingbird	0	0	0%
Navigation Center - Pathway to Housing	0	0	0%
Navigation Center - Time Limited	0	0	0%
	53	17	32%

SCRT

Operational period 5/1/2023 - 5/31/2023

Total Calls for Service: 1069 Average Response Time: 16.13 Average on Scene Time: 48.56

Disposition All Calls for Service

Non-ambulance transport to non-ED resource	182	17.03%
Ambulance transport to ED	209	19.55%
Remained in the community	448	41.91%
Unable to Locate	165	15.43%
Walked Away	65	6.08%
Total	1069	100.00%

Disposition Engaged Individuals Only

Non-ambulance transport to non-ED resource	182	21.69%
Ambulance transport to ED	209	24.91%
Remained in community	448	53.40%
Total	839	100.00%

5150

Grave disability	8
Self-harm	12
Harm to others	6
Total	26

Police Presence on Scene

		Percent of total calls for service (1069)
PD On Scene Prior to Arrival	35	3.27%
PD requested by SCRT	12	1.12%
SCRT requested by PD	34	3.18%
PD arrived without request	1	0.09%
Total Incidents with PD present on scene	82	7.67%

Assistance provided by Police

		Percent of total calls for service (1069)
Immediate danger to personnel or public	11	1.03%
Assist with Restraints	2	0.19%
Scene Management	10	0.94%
Total	23	2.15%

Destination of Non-Emergency Transport

Shelter	54	30%
Mental Health Facility	18	10%
Community Clinic	8	4%
Sobering Center	47	26%
Treatment Program	1	1%
Other Destination (Case management, ride home, food kitchen, etc.)	51	28%
Total	179	100%

SORT

Operational period: 5/1/2023 - 5/31/2023

Calls for Service: 133 Total Encounters: 127

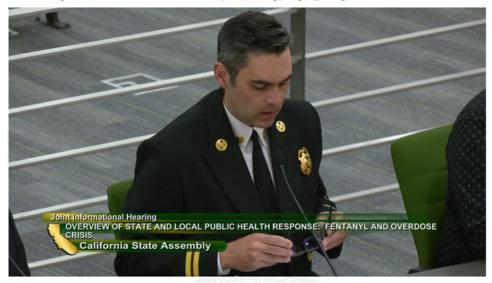
Total Encounters with a Confirmed Overdose: 125

Suboxone Starts (including facilitating connection to Suboxone): 5

Clients who Accepted Harm Reduction Supplies: 68

Clients who accepted Narcan Rescue Kit: 70

Joint Hearing Assembly Select Committee on Fentanyl, Opioid Addiction, and Overdose Prevention and Public Safety Committee and Health Committee, Wednesday, May 24, 2023



Evidence-based Strategies for EMS Systems:

- Community Paramedicine Programs
- EMS Narcan Distribution
- Low-Barrier Shelter ¹
- Alternate Destinations
- Designated Overdose Receiving Centers²
- Pre-Hospital Buprenorphine 3
- Data Sharing & Multi-Agency Coordination
- 1. https://pubmed.ncbi.nlm.nih.gov/36652157/
- 2. https://doi.org/10.1080/10903127.2020.1864073
- 3. https://pubmed.ncbi.nlm.nih.gov/28194688/

May 31, 2023

San Francisco Fire Department

1:00 - 2:00 pm (virtual)

Community Paramedicine Division 2023 Monthly Speaker Series



Assisted
Outpatient
Treatment:
Laura's Law

Dr. Chris Wright serves as the Department of Public Health's Assistant Outpatient Treatment Program Manager. She has a long history of working with clients with severe mental illness, complex trauma, substance use, and poverty. Prior to joining AOT, she worked as a senior counselor/trainer with CAAP Counseling and the Director of Mental Health at BAART Community Healthcare.

Dr. Wright will be speaking on the current forms of conservatorship available in San Francisco, with a particular focus on the process of involuntary mental health holds, community conservatorship, and assisted outpatient treatment (AOT, aka Laura's Law).

All San Francisco Fire Department Members Welcome No Registration Required: tinyurl.com/CPSpeakerMay

If you require assistance registering or accommodation attending email Michael.Mason@sfgov.org or call (628) 732-6041



CP Cohort #5





San Francisco Fire Department

EMS and CP Divisions

Acronyms/Abbreviations/Terms

5250	14-day hold placed after a 5150	CP
800B	Police code for "report of mentally disturbed person", B priority	CP
	(non-violent, no weapon)	
910B	Police code for "check on wellbeing", B priority (non-violent,	CP
	no weapon)	
AB1544	CA State Assembly Bill 1544 codifies Community	CP
	Paramedicine into the CA Health & Safety Code	
ABC's	Airway, Breathing, Circulation	Training
ACLS	Advanced Cardiac Life Support	Training
ADU	Acute Diversion Unit	CP
AED	Automatic External Defibrillator	Training
ALS	Advanced Life Support	MCI/Training
AMA	Against Medical Advice	Operations
Amb	Ambulance	Operations
AMS	Altered Mental Status	Training
AOS	Arrived on Scene	Operations
AOT	Assisted Outpatient Treatment (Laura's Law)	ĊP
APS	Adult Protective Services	CP
ASA	Aspirin	Training
AUD	Alcohol Use Disorder	CP
BLS	Basic Life Support	MCI/Training
ВР	Blood Pressure	Training
BVM	Bag Valve Mask	Training
CaCl	Calcium Chloride	Training
CAL-MAT	California Medical Assistance Team	MCI
CCP	Casualty Collection Point	Active
		Shooter
CCP Leader	Casualty Collection Leader	Active
		Shooter
CDMIN	California Disaster Medical Network	MCI
CDPH	California Department of Public Health	MCI
CECC	Central Emergency Communication Center	Operations
CHF	Congestive Heart Failure	Training
CIT	Crisis Intervention Team (SFPD)	CP
CIWA	Clinical Institute Withdrawal Assessment	CP
CM	Case Manager	CP
COPD	Chronic Obstructive Pulmonary Disease	Training
СР	Community Paramedic	CP
cows	Clinical Opioid Withdrawal Scale	CP
CP1	ADC CP Division	CP
CP2	Section Chief of Operations, CP Division	CP
CP3	Section Chief of Administration, CP Division	CP
CP5	Field Community Paramedic Rescue Captain	CP
CPR	Cardio-Pulmonary Resuscitation	Training
CQI	Continuous Quality Improvement	Operations
	/	

C-Spine	Convical Spina	Training
D ₁₀ W	Cervical Spine Dextrose 10% in water	Training Training
	Dextrose 25% in water	Training
D ₂₅ W		
D50W	Dextrose 50% in water	Training
DEM	Department of Emergency Management	MCI
DKA	Diabetic Ketoacidosis	Training
DMAT	Disaster Medical Assistance Team	MCI
DMORT	Disaster Mortuary Team	MCI
DNR	Do Not Resuscitate	Training
DOA	Dead on Arrival	Operations
DOC	Department Operations Center	MCI
DPH	Department of Public Health	MCI
DPH-OCC	Department of Public Health Office of Care Coordination	CP
DUCC	Dore Urgent Care Clinic – a behavioral health clinic	CP
DX	Diagnosis	Operations
ECG	Electro-Cardiogram	Training
ED	Emergency Department	Training
EDCM	Emergency Department Case Management	CP
EDIE	Emergency Department Information Exchange	CP
EMS	Emergency Medical Services	MCI/Training
EMS1	Assistant Deputy Chief, EMS Division	Operations
EMS2	Section Chief, EMS Operations	Operations
EMS6	Responds to frequent 911 users	Operations
EMS6A	Field Unit Call Sign (Alpha)	CP
EMS6B	Field Unit Call Sign (Bravo)	CP
EMS6C	Field Unit Call Sign (Charlie)	CP
EMS6D	Field Unit Call Sign (Delta)	CP
EMSA	Emergency Medical Services Agency	Operations
EMT	Emergency Medical Technician	Operations
EOC	Emergency Operations Center	MCI
EOP	Emergency Operations Plan	MCI
Epi	Epinephrine	Training
ESF	Emergency Support Function	MCI
ET3	A new reimbursement/billing framework designed to reimburse	CP
	providers for non-ED transports or treat in place scenarios	
ETT	Endotracheal Tube	Training
FEMA	Federal Emergency Management Agency	MCI
FF/PM	Firefighter Paramedic	Operations
G	Gram	Training
GCS	Glasgow Coma Scale	Training
GYN	Gynecological	Training
HazMat	Hazardous Materials Incident	Training
HICT	High Intensity Care Team	CP
HIPAA	Health Insurance Portability and Accountability Act of 1996	CP
	(regulations protecting the privacy and security of certain health	
	information)	
НОТ	Homeless Outreach Team	CP
HR360	Health Right 360 (a community-based organization)	CP
HSOC	Healthy Streets Operation Center (Mayor's response task force for	CP
	unhoused)	
-	•	

HTN	Hypertension	Training
I&Q Site	Isolation and Quarantine Site (COVID)	CP
IC SILE	Incident Commander	Active
	modern communaci	Shooter
ICM	Intensive Case Management	CP
ICS	Incident Command System	MCI
ICU	Intensive Care Unit	Operations
IM	Intramuscular	Training
IN	Intranasal	Training
IO	Intraosseous	Training
IV	Intravenous	Training
IVP	IV Push	Training
J	Joule (electrical measurement)	Training
JEOC	Joint Emergency Operations Center	MCI
kg	Kilogram	Training
LEMSA	Local Emergency Medical Services Agency	Operations
LOC	Level of Consciousness	Training
lpm	Liter Per Minute	Training
Lt49	Lieutenant, Station 49	Operations
LUCAS	Lund University Cardiopulmonary Assist System (mechanical chest	Operations
	compression device)	
MAD	Mucosa Atomizer Device	Training
MAP	Managed Alcohol Program	CP
MAT	Medication-Assisted Treatment	CP
max	Maximum	Training
mcg	Microgram	Training
MCI	Multi-Casualty Incident	MCI
ME	Medical Examiner	Operations
meds	Medications	Training
mEq	Milliequivalent	Training
mg	Milligram	Training
MGS	Medical Group Supervisor	MCI
MHOAC	Medical/Health Operational Area Coordinator	MCI
min.	Minute	Training
MI	Myocardial Infarction	Training
ml MMRT	Milliliter	Training CP
	Mobile Medical Response Team	
MOU MVA	Memorandum of Understanding Motor Vehicle Accident	Operations
NDMS	National Disaster Medical System	Operations MCI
NIMS	National Incident Management System	MCI
NPA	Nasopharyngeal Airway	Training
NPO	Nothing per mouth	Training
NS	Normal Saline	Training
NTG	Nitroglycerin	Training
NTI	Nasal Tracheal Intubation	Training
OA	Operational Area	MCI
ОВ	Obstetrical	Training
OES	Office of Emergency Services	MCI
OPA	Oropharyngeal Airway	Training
OTC	Over the Counter	Training

OTI	Oral Tracheal Intubation	Training
OUD	Opioid Use Disorder	CP
PACC	Post-Acute Community Conservatorship	CP
PALS	Pediatric Advanced Life Support	Training
PDC	Patient Distribution Center	MCI
PDT	Patient Declines Transport	Operations
PEA	Pulseless Electrical Activity	Training
PERRLA	Pupils equal, round, and reactive to light and accommodation	Training
PGO	Public Guardian Office	CP
PHI	Protected Health Information	CP
PM	Paramedic	Operations
PO	By Mouth	Training
POV	Privately Owned Vehicle	Operations
prn	As Needed	Training
PSH	Permanent Supportive Housing	CP
PT	Patient	Operations
PTA	Prior to Arrival	Operations
QRS	Parts of Cardiac Contraction Complex	Training
RAMS	Richmond Area Multi-Services (a community-based	CP
	organization)	
R/O	Rule Out	Training
RC	Rescue Captain	Operations
RC1	Rescue Captain Field Unit 1	Operations
RC2	Rescue Captain Field Unit 2	Operations
RC3	Rescue Captain Field Unit 3	Operations
RC4	Rescue Captain Field Unit 4	Operations
RC49	Rescue Captain, Station 49	Operations
RC5	Rescue Captain Field Unit 5	Operations
RDMHC	Regional Disaster Medical/Health Coordinator	MCI
RDMHS	Regional Disaster Medical/Health Specialist	MCI
RGS	Rescue Group Supervisor	Active
		Shooter
RIS	Rapid Intoxication Scale	CP
RMM	Rescue Medical Manager	Active
		Shooter
ROI	Release of Information	CP
RTF	Rescue Task Force	Active
		Shooter
SBP	Systolic Blood Pressure	Training
SCRT	Street Crisis Response Team	CP
SEMS	Standardized Emergency Management System	MCI
SFFD	San Francisco Fire Department	MCI
SFPD	San Francisco Police Department	MCI
SGA	Supraglottic Airway (airway device)	Operations
SIP Site	Shelter in Place Site (COVID)	CP Training
SORT	Street Overdees Response Team	Training CP
SP	Street Overdose Response Team	CP
SPA	Shared Priority Service Provider Agreement	
SQ	Service Provider Agreement Subcutaneous	Operations Training
START		Training Operations
JIAKI	Simple Triage and Rapid Treatment	Operations

SUD	Substance Abuse Disorder	CP
SVT	Supraventricular Tachycardia	Training
SW	Social Worker	CP
SWRT	Street Wellness Response Team	CP
TEMS	Tactical Emergency Services Team	Active
		Shooter
Title 22	The section of the California Health & Safety Code which pertains to	CP
	Emergency Medical Services	
TKO	To Keep Open	Training
TWUCC	Tom Waddell Urgent Care Clinic Golden Gate Ave	CP
Tx	Treatment	Operations
UOA	Upon Our Arrival	Operations
UTL	Unable to Locate	Operations
V-Fib	Ventricular Fibrillation	Training
V-Tach	Ventricular Tachycardia	Training
WPIC	Whole Person Integrated Care	CP