
H3L2 Recruits practicing stair chair skills



SFFD EMS AND COMMUNITY PARAMEDICINE

FIRE COMMISSION REPORT JULY 2023

DEPUTY CHIEF SANDY TONG

EMS DIVISION July 2023

OPERATIONS

Chief Tangherlini is on vacation, so the EMS Division report is abbreviated.

The EMS Division averaged 347 calls per day. This is a slight decrease from June. Only one day saw call demand over 400.

The EMS Division market share rose to 80% for the month of July. This represented an increase over June and meets our minimum goal of the EMS Division to have a market share of at least 80%.

EMS Training conducted a 3-week EMS Advancement Academy (Bump up) which resulted in adding 7 new paramedics to the EMS Division.

On July 10th, the next H3L2 academy began with 5 new recruits, although one dropped out after the first day. All four continue to be successful, and we hope to see all graduate on September 8th.

A H3 entrance exam was administered on July 19th. We are awaiting the Eligible List and are preparing to administer the next step of the qualification process, the Physical Agility Test, in the next couple of weeks.

NOTABLE ACTIVITIES

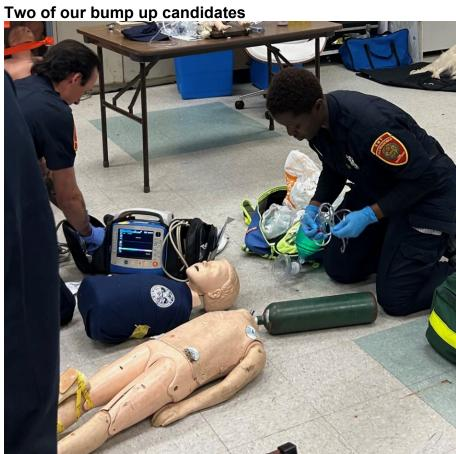
- M66 dispatched code 2 for PD eval for an assault patient. Patient was riding her bicycle to work and was shoved by someone as she rode past them. Patient presents with minor injuries to her ankle and declined transport. Further assessment revealed patient presented with some pronounced facial droop, patient was shown her face on her cellphone camera which convinced her to be further evaluated and was transported to SFGH. Her final diagnosis was hypertensive emergency. Her high blood pressure was thought to have caused her symptoms. When her blood pressure improved, her symptoms resolved. No stroke was found on MRI, thankfully.
- E13 and M93 dispatched code 2 for unknown reason, found 30 y/o male who was acting paranoid, unable to settle down, admits to having smoked meth. EMS6 Captain Couch submitted this report:

They transported this patient to an appropriate facility and then the patient ran outside and was franticly asking for another ambulance. The paramedics stayed engaged, were beyond professional and showed great de-escalation techniques. They called for appropriate resources, communicated with radio and the community paramedic captains from our team. SFPD was also called to assist and the offers were collaborative and also showed a trauma informed approach. With the team effort we were able to get the patient safely back inside the emergency room and get him treated.

PHOTOS

H3L2 recruits practicing an ALS scenario





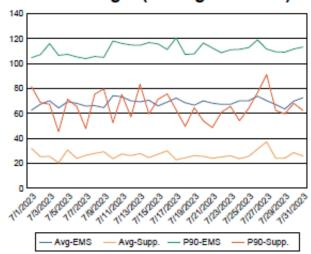
SFFD ACTIVITY SUMMARY – July 2023

SFFD Activity Summary From 07/01/2023 To 07/31/2023

Call Date	EMS Calls S	uppression Calls	Total Calls	EMS Call Avg. (Min)	Transport Avg. (Min)	Suppression Avg. (Min)	EMS S P90 (Min)	uppression P90 (Min)
07/01/2023	367	114	481	62.59	84.65	31.76	104.67	81.41
07/02/2023	334	90	424	67.33	85.01	25.20	107.22	68.65
07/03/2023	351	105	456	70.12	90.74	25.39	116.04	67.25
07/04/2023	296	144	440	64.29	82.88	20.37	106.51	45.31
07/05/2023	396	105	501	69.30	87.08	30.64	107.45	71.37
07/06/2023	340	86	426	68.04	84.74	23.81	105.34	65.60
07/07/2023	330	83	413	65.85	86.47	26.32	103.90	47.80
07/08/2023	324	128	452	66.21	85.73	27.83	105.72	75.34
07/09/2023	272	85	357	64.60	84.73	29.19	104.93	79.65
07/10/2023	382	101	483	74.12	91.03	23.62	118.10	52.38
07/11/2023	361	122	483	73.42	89.91	27.25	116.15	75.18
07/12/2023	386	101	487	69.99	93.74	26.10	114.82	57.10
07/13/2023	340	98	438	69.27	90.67	27.66	114.59	83.39
07/14/2023	407	112	519	70.47	95.03	24.48	116.83	59.49
07/15/2023	369	111	480	65.94	90.28	27.14	115.70	71.27
07/16/2023	320	104	424	69.03	90.13	29.87	111.23	75.66
07/17/2023	376	101	477	72.27	96.08	22.66	120.63	62.88
07/18/2023	301	89	390	68.52	86.40	24.37	107.27	49.56
07/19/2023	355	138	493	66.53	86.95	26.03	107.81	64.58
07/20/2023	387	107	494	70.06	91.23	25.48	116.53	54.04
07/21/2023	347	100	447	68.15	89.61	23.91	112.57	48.60
07/22/2023	375	107	482	67.19	88.65	24.95	108.68	60.84
07/23/2023	360	109	469	67.17	86.47	25.90	111.08	65.56
07/24/2023	343	99	442	70.13	89.62	23.55	111.41	54.17
07/25/2023	370	127	497	70.17	92.39	25.48	112.81	63.99
07/26/2023	343	102	445	73.74	93.46	31.26	119.02	76.59
07/27/2023	338	119	457	70.20	89.66	37.16	111.68	91.11
07/28/2023	319	87	406	67.12	90.05	23.85	109.39	62.30
07/29/2023	313	114	427	63.44	86.20	24.09	109.17	59.59
07/30/2023	322	103	425	69.76	88.96	28.42	111.67	68.03
07/31/2023	334	93	427	72.55	91.54	25.74	113.28	62.39

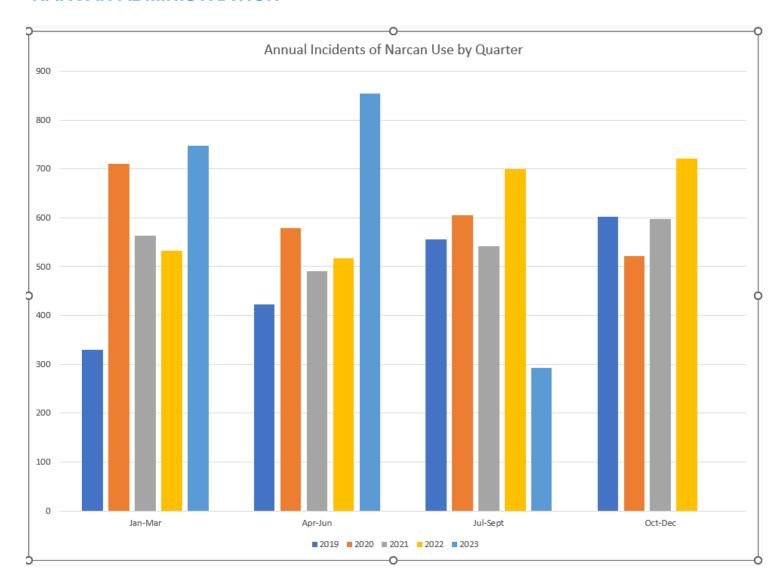


Call Length (Average and P90)



		N	0	Ye	s	Total
EMS6	2023/02	64	44%	83	56%	147
	2023/03	86	51%	83	49%	169
	2023/04	93	56%	74	44%	167
	2023/05	119	57%	88	43%	207
	2023/06	92	49%	97	51%	189
	2023/07	89	50%	89	50%	178
Fire Incidents	2023/02			80		80
	2023/03			93		93
	2023/04			83		83
	2023/05			71		71
	2023/06			55		55
	2023/07			37		37
Medical Incidents	2023/02	5,245	78%	1,508	22%	6,753
	2023/03	5,549	75%	1,803	25%	7,352
	2023/04	5,444	77%	1,648	23%	7,092
	2023/05	5,505	79%	1,507	21%	7,012
	2023/06	5,319	76%	1,654	24%	6,973
	2023/07	5,346	77%	1,640	23%	6,986
	2023/08	4	100%			4

NARCAN ADMINISTRATION



	Jan-Mar	Apr-Jun	Jul-Sept	Oct-Dec	Annual Total
2019	329	423	555	602	1909
2020	711	579	605	522	2417
2021	564	490	542	597	2193
2022	533	517	699	721	2470
2023	747	855	292	0	1602

COMMUNITY PARAMEDICINE DIVISION

Assistant Deputy Chief Simon Pang July 2023

Program Overview and Timeline

Program	Service Population	Launch Date	Full Implementation
EMS-6	Frequent 911 users	January 31, 2016	
Street Crisis	Community members	November 30, 2020	7 th team added May
Response Team	in behavioral crisis &		28, 2022 (EMD on
	requiring well-being		June 22, 2022)
	checks		
			SWRT reconfigured
			March 4, 2023
Street Overdose	Overdose response	August 2, 2021	2 nd team added June
Response Team			27, 2022

Community Paramedicine Division Highlights

- Law & Mental Health Conference Presentation: Section Chief of CP Operations April Sloan led a session titled "Utilizing Community Paramedics in an Interagency Response to Street Conditions." The conference, in place since 2000, is a virtual educational event covering the intersection of law and mental illness which brings together subject matter experts, clinicians, and those with lived experience to inform and educate other practitioners and policy makers on the evolving best practices in the field.
- National Science Foundation (NSF) Grant Award: We received notice that our joint NSF grant application with academic researchers from San Jose State University will be funded. As noted in the January 2023 report, this grant will further explore and quantify the effects of moral hazard on our members and clients, possible interventions, and integration of equity measures and training into our work. We look forward to reporting on this project beginning in September and continuing over the course of 1-year.
- Data & Policy Analyst: Eugene Tse has joined the Community Paramedicine Division to serve in the
 Data & Policy Analyst position. Eugene is a San Francisco native and brings a wealth of experience to
 the Department from his prior work at San Francisco Health Plan and the Alameda Alliance for Health.
 Eugene's expertise will support continued and improved reporting, analysis, and data collaboration
 efforts.



• International Board of Specialty Certification (IBSC) Exam Preparation: California state regulations now require all community paramedics to hold certification from the IBSC, a non-profit organization which develops specialty exams, including CP-C (community paramedic), FP-C (flight paramedic), and CCP-C (critical care paramedic). Captain Nazzareta, in concert with the CP Division medical director Dr. Graterol, have been supporting Division members to prepare for this exam through online practice tests, exam preparation materials, and in-person study sessions. Members will be taking the exam the first week of August, with multiple opportunities thereafter for individuals who require remediation.

EMS-6

Operational period: 7/1/2023 – 7/30/2023

Total encounters: 282

Average encounters per day: 9

Average connection rate to resource: 40%

Utilization changes of top 20 utilizers engaged by EMS-6 from month before the operational period to

current: -55%

Encounter Type	Previous	Current
Consult	114	118
Outreach	159	101
911 - EMS6 self-assigned	23	25
911 - EMS6 special call	40	25
Case Conference	8	5
911 - System	0	2
Conservator Show of Support	1	1
	345	277

Resource	Referrals Offered	Connections Made	Connection Rate
Sobering Center	16	13	81.3%
Psychiatric Services	4	2	50%
Shelter - Long Term	3	1	33.3%
Shelter - Short Term	7	2	28.6%
Substance/Dual Diagnosis Treatment	4	1	25%
Social Services	6	1	16.7%
Joe Healy Detox	6	0	0
Homeless Outreach Team	2	0	0
Clinic	1	0	0
Hummingbird	1	0	0
Homeward Bound	0	0	0
Navigation Center	0	0	0
	50	20	40%

SCRT

Operational period 7/1/2023 - 7/31/2023

Total Calls for Service: 1219 Average Response Time: 16.09 Average on Scene Time: 47.37

Disposition All Calls for Service

Non-ambulance transport to non-ED resource	222	18.21%
Ambulance transport to ED	234	19.20%
Remained in the community	517	42.41%
Unable to Locate	190	15.59%
Walked Away	56	4.59%
Total	1,219	100.00%

Disposition Engaged Individuals Only

Non-ambulance transport to non-ED resource	222	22.82%
Ambulance transport to ED	234	24.05%
Remained in community	517	53.13%
Total	973	100.00%

5150

Grave disability	13
Self-harm	9
Harm to others	10
Total	32

Police Presence on Scene

		Percent of total calls for service (1,219)
PD On Scene Prior to Arrival	27	2.21%
PD requested by SCRT	17	1.39%
SCRT requested by PD	50	4.10%
PD arrived without request	4	0.33%
Total Incidents with PD present on scene	98	8.04%

Assistance provided by Police

		Percent of total calls for service (1,219)
Immediate danger to personnel or public	11	0.90%
Assist with Restraints	10	0.82%
Scene Management	25	2.05%
Total	46	3.77%

Destination of Non-Emergency Transport

Shelter	77	35%
Mental Health Facility	11	5%
Community Clinic	10	5%
Sobering Center	74	33%
Treatment Program	3	1%
Other Destination (Case management, ride home, food kitchen, etc.)	47	21%
Total	222	100%

SORT

Operational period: 7/1/2023 – 7/31/2023

Calls for Service: 91 Total Encounters: 89

Total Encounters with a Confirmed Overdose: 47

Suboxone Starts (including facilitating connection to Suboxone): 1

Clients who Accepted Harm Reduction Supplies: 27

Clients who accepted Narcan Rescue Kit: 32

San Francisco Fire Department

EMS and CP Divisions

Acronyms/Abbreviations/Terms

5250	14-day hold placed after a 5150	CP
800B	Police code for "report of mentally disturbed person", B priority	CP
	(non-violent, no weapon)	
910B	Police code for "check on wellbeing", B priority (non-violent,	CP
	no weapon)	
AB1544	CA State Assembly Bill 1544 codifies Community	CP
	Paramedicine into the CA Health & Safety Code	
ABC's	Airway, Breathing, Circulation	Training
ACLS	Advanced Cardiac Life Support	Training
ADU	Acute Diversion Unit	CP
AED	Automatic External Defibrillator	Training
ALS	Advanced Life Support	MCI/Training
AMA	Against Medical Advice	Operations
Amb	Ambulance	Operations
AMS	Altered Mental Status	Training
AOS	Arrived on Scene	Operations
AOT	Assisted Outpatient Treatment (Laura's Law)	CP
APS	Adult Protective Services	CP
ASA	Aspirin	Training
AUD	Alcohol Use Disorder	CP
BLS	Basic Life Support	MCI/Training
BP	Blood Pressure	Training
BVM	Bag Valve Mask	Training
CaCI	Calcium Chloride	Training
CAL-MAT	California Medical Assistance Team	MCI
CCP	Casualty Collection Point	Active Shooter
CCP Leader	Casualty Collection Leader	Active Shooter
CDMIN	California Disaster Medical Network	MCI
CDPH	California Department of Public Health	MCI
CECC	Central Emergency Communication Center	Operations
CHF	Congestive Heart Failure	Training
CIT	Crisis Intervention Team (SFPD)	CP
CIWA	Clinical Institute Withdrawal Assessment	CP
СМ	Case Manager	CP
COPD	Chronic Obstructive Pulmonary Disease	Training
СР	Community Paramedic	CP
cows	Clinical Opioid Withdrawal Scale	CP
CP1	ADC CP Division	CP
CP2	Section Chief of Operations, CP Division	CP
CP3	Section Chief of Administration, CP Division	CP
CP5	Field Community Paramedic Rescue Captain	CP
CPR	Cardio-Pulmonary Resuscitation	Training
CQI	Continuous Quality Improvement	Operations
C-Spine	Cervical Spine	Training

D ₁₀ W	Dextrose 10% in water	Training
D ₂₅ W	Dextrose 25% in water	Training
D ₂₅ _W	Dextrose 50% in water	Training
DEM		<u> </u>
	Department of Emergency Management Diabetic Ketoacidosis	MCI
DKA DMAT		Training
DMORT	Disaster Medical Assistance Team	MCI MCI
	Disaster Mortuary Team	_
DNR	Do Not Resuscitate	Training
DOA	Dead on Arrival	Operations
DOC DPH	Department Operations Center	MCI
	Department of Public Health	MCI
DPH-OCC	Department of Public Health Office of Care Coordination	CP
DUCC	Dore Urgent Care Clinic – a behavioral health clinic	CP Crawatiana
DX	Diagnosis	Operations
ECG	Electro-Cardiogram	Training
EDCM	Emergency Department	Training
EDCM	Emergency Department Case Management	CP
EDIE	Emergency Department Information Exchange	CP MCI/Training
EMS	Emergency Medical Services	MCI/Training
EMS1	Assistant Deputy Chief, EMS Division	Operations
EMS2	Section Chief, EMS Operations	Operations
EMS6	Responds to frequent 911 users	Operations
EMS6A	Field Unit Call Sign (Alpha)	CP
EMS6B	Field Unit Call Sign (Bravo)	CP
EMS6C	Field Unit Call Sign (Charlie)	CP
EMS6D	Field Unit Call Sign (Delta)	CP "
EMSA	Emergency Medical Services Agency	Operations
EMT	Emergency Medical Technician	Operations
EOC	Emergency Operations Center	MCI
EOP	Emergency Operations Plan	MCI
Epi	Epinephrine	Training
ESF	Emergency Support Function	MCI
ET3	A new reimbursement/billing framework designed to reimburse providers for non-ED transports or treat in place scenarios	CP
ETT	Endotracheal Tube	Training
FEMA	Federal Emergency Management Agency	MCI
FF/PM	Firefighter Paramedic	Operations
G	Gram	Training
GCS	Glasgow Coma Scale	Training
GYN	Gynecological	Training
HazMat	Hazardous Materials Incident	Training
HICT	High Intensity Care Team	CP
HIPAA	Health Insurance Portability and Accountability Act of 1996	CP
· · · · · · · ·	(regulations protecting the privacy and security of certain health	
	information)	
НОТ	Homeless Outreach Team	CP
HR360	Health Right 360 (a community-based organization)	CP
HSOC	Healthy Streets Operation Center (Mayor's response task force for	CP
	unhoused)	
HTN	Hypertension	Training

I&Q Site	Isolation and Quarantine Site (COVID)	CP
IC	Incident Commander	Active Shooter
ICM	Intensive Case Management	CP
ICS	Incident Command System	MCI
ICU	Intensive Care Unit	Operations
IM	Intramuscular	Training
IN	Intranasal	Training
IO	Intraosseous	Training
IV	Intravenous	Training
IVP	IV Push	Training
J	Joule (electrical measurement)	Training
JEOC	Joint Emergency Operations Center	MCI
kg	Kilogram	Training
LEMSA	Local Emergency Medical Services Agency	Operations
LOC	Level of Consciousness	Training
lpm	Liter Per Minute	Training
Lt49	Lieutenant, Station 49	Operations
LUCAS	Lund University Cardiopulmonary Assist System (mechanical chest	Operations
	compression device)	
MAD	Mucosa Atomizer Device	Training
MAP	Managed Alcohol Program	CP
MAT	Medication-Assisted Treatment	CP
max	Maximum	Training
mcg	Microgram	Training
MCI	Multi-Casualty Incident	MCI
ME	Medical Examiner	Operations
meds	Medications	Training
mEq	Milliequivalent	Training
mg	Milligram	Training
MGS	Medical Group Supervisor	MCI
MHOAC	Medical/Health Operational Area Coordinator	MCI
min.	Minute	Training
MI	Myocardial Infarction	Training
ml	Milliliter	Training
MMRT	Mobile Medical Response Team	CP
MOU	Memorandum of Understanding	Operations
MVA	Motor Vehicle Accident	Operations
NDMS	National Disaster Medical System	MCI
NIMS	National Incident Management System	MCI
NPA	Nasopharyngeal Airway	Training
NPO	Nothing per mouth	Training
NS	Normal Saline	Training
NTG	Nitroglycerin	Training
NTI	Nasal Tracheal Intubation	Training
OA	Operational Area	MCI
ОВ	Obstetrical	Training
OES	Office of Emergency Services	MCI
OPA	Oropharyngeal Airway	Training
OTC	Over the Counter	Training
OTI	Oral Tracheal Intubation	Training
OUD	Opioid Use Disorder	CP

PACC	Post-Acute Community Conservatorship	CP
PALS	Pediatric Advanced Life Support	Training
PDC	Patient Distribution Center	MCI
PDT	Patient Declines Transport	Operations
PEA	Pulseless Electrical Activity	Training
PERRLA	Pupils equal, round, and reactive to light and accommodation	Training
PGO	Public Guardian Office	CP
PHI	Protected Health Information	CP
PM	Paramedic	Operations
PO	By Mouth	Training
POV	Privately Owned Vehicle	Operations
prn	As Needed	Training
PSH	Permanent Supportive Housing	CP
PT	Patient	Operations
PTA	Prior to Arrival	Operations
QRS	Parts of Cardiac Contraction Complex	Training
RAMS	Richmond Area Multi-Services (a community-based	CP
IVAIVIO	organization)	
R/O	Rule Out	Training
RC	Rescue Captain	Operations
RC1	Rescue Captain Field Unit 1	Operations
RC2	Rescue Captain Field Unit 2	Operations
RC3	Rescue Captain Field Unit 3	Operations
RC4	Rescue Captain Field Unit 4	Operations
RC49	Rescue Captain, Station 49	Operations
RC5	Rescue Captain Field Unit 5	Operations
RDMHC	Regional Disaster Medical/Health Coordinator	MCI
RDMHS	Regional Disaster Medical/Health Specialist	MCI
RGS	Rescue Group Supervisor	Active Shooter
RIS	Rapid Intoxication Scale	CP
RMM	Rescue Medical Manager	Active Shooter
ROI	Release of Information	CP
ROSC	Return of Spontaneous Circulation	Operations
RTF	Rescue Task Force	Active Shooter
SBP	Systolic Blood Pressure	Training
SCRT	Street Crisis Response Team	CP
SEMS	Standardized Emergency Management System	MCI
SFFD	San Francisco Fire Department	MCI
SFPD	San Francisco Police Department	MCI
SGA	Supraglottic Airway (airway device)	Operations
SIP Site	Shelter in Place Site (COVID)	CP
SL	Sublingual	Training
SORT	Street Overdose Response Team	CP
SP	Shared Priority	CP
SPA	Service Provider Agreement	Operations
SQ	Subcutaneous	Training
START	Simple Triage and Rapid Treatment	Operations
SUD	Substance Abuse Disorder	CP
SVT	Supraventricular Tachycardia	Training
SW		<u> </u>
344	Social Worker	CP

TEMS	Tactical Emergency Services Team	Active Shooter
Title 22	The section of the California Health & Safety Code which pertains to	CP
	Emergency Medical Services	
TKO	To Keep Open	Training
TWUCC	Tom Waddell Urgent Care Clinic Golden Gate Ave	CP
Tx	Treatment	Operations
UOA	Upon Our Arrival	Operations
UTL	Unable to Locate	Operations
V-Fib	Ventricular Fibrillation	Training
V-Tach	Ventricular Tachycardia	Training
WPIC	Whole Person Integrated Care	CP
y/o	Years old	Operations