# **Mayor Breed Visiting Station 49**



# SFFD EMS AND COMMUNITY PARAMEDICINE

FIRE COMMISSION REPORT DECEMBER 2023

**DEPUTY CHIEF SANDY TONG** 

# **EMS DIVISION**

# December 2023

## **Assistant Deputy Chief Niels Tangherlini**

#### **OPERATIONS**

	TI	hree-month I	Data Lookbac	k SFFD EN	IS Division
Month	Daily Runs (average)	Time on Task (average)	SFFD Market Share	Narcan Use	Cardiac Arrests: 1. Total 2. Resus Attempted 3. Witnessed 4. VF 5. CPR/AED 6. ROSC at ED
September	370	91	78	305	7. % survival 1. 153 2. 47 3. 28 4. 8 5. 9 6. 11 7. 24%
October	372	90	76	299	1. 155 2. 42 3. 24 4. 5 5. 16 6. 14 7. 31%
November	353	92	76	237	1. 144 2. 49 3. 29 4. 3 5. 19 6. 14 7. 27%
December	368	95	76	264	1. 161 2. 61 3. 34 4. 5 5. 22 6. 15 7. 25%
Average	366	92	77	276	27% monthly average cardiac arrest survival

#### **NOTABLE ACTIVITIES**

- On Dec 12<sup>th</sup>, Mayor Breed visited Station 49 to express her thanks for the dedication and work of the members of the SFFD during APEC.
- During the month of December, the EMS Division got into the holiday spirit through several
  activities. The EMS and CP Divisions held their second annual joint Christmas party. This event
  allowed members of both divisions to meet outside of work and celebrate along with their families.
  The EMS Division held its annual Santa breakfast where members can bring their families to Station
  49 to enjoy a host of activities. Children particularly enjoyed getting to meet Santa's designee,
  Paramedic Trevor Geter. This year's activities were led by Captain Izquierdo and were a huge
  success.
- On Christmas the EMS Division helped its members celebrate the holiday season while still
  maintaining operations. With support from the EMS command staff, officers, and the members
  themselves, meals were provided to our ambulance and Community Paramedicine crews during
  Christmas. Notably, EMT Clark Stern brought an industrial grill to Station 49, which he and
  Paramedic Kevin Sheperd manned throughout Christmas. With help from Station 49 officers and
  Section Chief Kevin Chocker, every crew in the field had the opportunity to rotate through the
  station to eat.
- During December the Division of Training conducted annual RC training that allowed current and new RCs to update their knowledge and skills. Thirty-nine members received refresher training in addressing complicated clinical and administrative situations. Notably members reviewed different aspects of mass casualty incidents and crush syndrome.
- On New Year's Eve the EMS Division staffed ambulances and gators to support efforts around the City's celebration on the Embarcadero. Additionally, Section Chief Chocker and Captain Bonn staffed key positions at command posts around the City.

#### **NOTABLE RESPONSES**

- 1. On December 2<sup>nd</sup>, crews treated a 66 year-old male with symptomatic bradycardia, which was successfully reversed enroute. The patient was transported to St Mary's where he received additional care.
- 2. On December 6<sup>th</sup> Paramedic Kevin Shepard and EMT Darren Toy responded to the Chase Center to treat and transport a diabetic patient that was beyond the capability of the contracted provider. While on-scene the crew was notified of a man that had collapsed nearby. The crew quickly requested additional resources for the initial patient and went to provide care to the second individual. There they found an elderly male in cardiac arrest. Paramedic Shepard and his partner provided care with assistance from the contracted providers. They were able to obtain ROSC for this patient who is expected to make a full neurological recovery.
- 3. On December 28<sup>th</sup>, crews treated a 63-year-old found to be pulseless and in ventricular tachycardia. The patient received extensive ACLS treatment on scene, which resulted in ROSC. The patient was transported to SFGH and is continuing to receive care.
- 4. On December 27<sup>th</sup>, EMT Kaner was in the ambulance bay at UCSF when he heard screaming. He followed the sound and found an individual who was attempting suicide by hanging. Acting quickly to protect the person's airway he lifted the person up. At the same time he requested assistance over the radio. EMT Kaner continued to hold this individual until other members and UCSF police arrived. This person would have certainly died if EMT Kaner had not intervened so decisively.
- 5. On December 30<sup>th</sup>, multiple crews led by Captain Jeff Covitz responded to a multiple overdose situation. Four people experiencing opioid overdoses, including one who was in cardiac arrest were

all successfully resuscitated thanks to the strong work of our members. This underscores the leading role that the EMS Division plays in mitigating the worst effects of the opioid crisis.

## **PHOTOS**

Mayor Breed with Captain Barnekoff, PM Curtis-Contreras, and 9910 Uzzle



CD4 addressing members at annual RC training.



## Santa Breakfast Activity

Guess how many candies are in the jar? Answer during the Fire Commission EMS Report.



Christmas Day meal cooking






### SFFD ACTIVITY SUMMARY - December 2023

SFFD Activity Summary From 12/01/2023 To 12/31/2023

Call Date	EMS Calls Sup	pression Calls	Total Calls	EMS Call Avg. (Min)	Transport Avg. (Min)	Suppression Avg. (Min)	EMS P90 (Min)	Suppression P90 (Min)
12/01/2023	401	131	532	71.29	93.05	24.42	117.93	59.32
12/02/2023	373	126	499	75.77	94.75	24.43	123.98	66.67
12/03/2023	358	115	473	66.43	88.41	24.44	108.10	61.89
12/04/2023	393	101	494	74.84	95.18	31.05	115.74	82.38
12/05/2023	360	138	498	74.79	94.22	22.08	119.58	52.19
12/06/2023	355	133	488	77.53	99.34	29.67	121.73	84.80
12/07/2023	374	100	474	71.14	94.27	22.65	115.30	59.68
12/08/2023	380	131	511	77.78	100.38	27.78	129.98	77.55
12/09/2023	372	145	517	71.53	92.42	24.87	118.90	64.92
12/10/2023	319	112	431	78.19	96.99	21.63	124.62	49.34
12/11/2023	405	128	533	77.26	103.43	31.05	125.06	70.70
12/12/2023	369	132	501	72.71	93.65	22.72	119.31	63.78
12/13/2023	404	140	544	76.91	99.49	25.65	128.60	71.06
12/14/2023	410	107	517	76.93	99.15	20.28	126.39	34.04
12/15/2023	394	119	513	75.48	101.19	29.86	129.44	85.02
12/16/2023	377	127	504	70.17	97.28	21.73	114.68	46.70
12/17/2023	360	113	473	66.58	87.46	30.28	109.42	76.34
12/18/2023	358	167	525	75.46	95.28	22.06	119.68	47.60
12/19/2023	364	175	539	73.50	90.31	24.30	115.84	60.04
12/20/2023	374	119	493	75.98	92.79	23.65	121.47	58.26
12/21/2023	338	118	456	74.60	97.85	26.39	120.65	88.46
12/22/2023	359	128	487	74.99	95.05	25.07	117.73	73.43
12/23/2023	357	109	466	68.42	91.34	20.21	114.43	36.71
12/24/2023	336	116	452	71.62	89.33	22.41	109.96	60.68
12/25/2023	303	126	429	67.32	84.67	21.17	106.16	38.98
12/26/2023	399	117	516	72.15	97.97	24.19	123.60	54.90
12/27/2023	314	110	424	81.14	99.44	22.39	129.25	48.25
12/28/2023	375	120	495	77.74	100.89	25.54	128.91	78.07
12/29/2023	376	122	498	79.50	99.38	28.38	127.98	76.32
12/30/2023	372	120	492	81.14	106.71	24.38	139.86	63.42
12/31/2023	364	112	476	69.04	88.95	18.26	109.87	34.49



Suppression

Calls By Date

1212003

- EMS

450

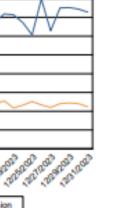
400

350

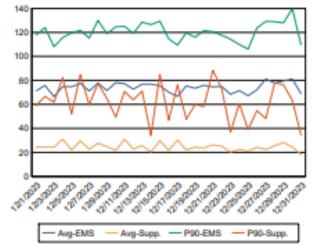
300 250

200 150

100



## Call Length (Average and P90)



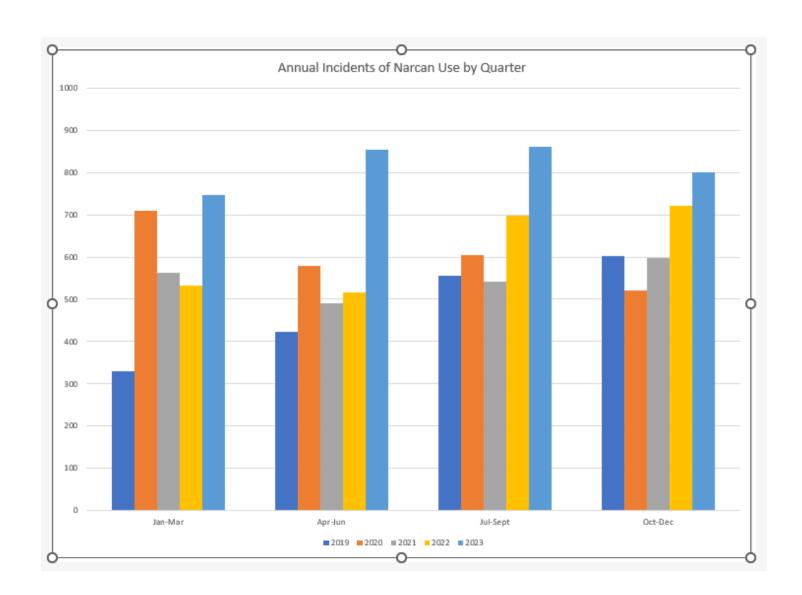
## **INDIVIDUALS EXPERIENCING HOMELESSNESS – Incident Distribution**

## San Francisco Fire Department Incident Distribution - Individuals Experiencing Homelessness (Last 6 Months)

		No	0	Ye	s	Total
EMS6	2023/07	90	50%	90	50%	180
	2023/08	68	59%	47	41%	115
	2023/09	153	62%	95	38%	248
	2023/10	102	52%	93	48%	195
	2023/11	33	46%	39	54%	72
	2023/12	23	41%	33	59%	56
	2024/01			1	100%	1
Fire Incidents	2023/07			70		70
	2023/08			75		75
	2023/09			61		61
	2023/10			80		80
	2023/11			66		66
	2023/12			61		61
	2024/01			3		3
Medical Incidents	2023/07	5,500	76%	1,701	24%	7,201
	2023/08	5,709	77%	1,663	23%	7,372
	2023/09	5,530	77%	1,631	23%	7,161
	2023/10	2,560	74%	891	26%	3,451
	2023/11	351	63%	210	37%	561
	2023/12	353	61%	228	39%	581
	2024/01	49	79%	13	21%	62

## **NARCAN ADMINISTRATION**

	Jan-Mar	Apr-Jun	Jul-Sept	Oct-Dec	<b>Annual Total</b>
2019	329	423	555	602	1909
2020	711	579	605	522	2417
2021	564	490	542	597	2193
2022	533	517	699	721	2470
2023	747	855	861	800	3263



## **COMMUNITY PARAMEDICINE DIVISION**

Assistant Deputy Chief Simon Pang
December 2023

#### **Program Overview and Timeline**

Program	Service Population	Launch Date	Full Implementation
EMS-6	Frequent 911 users	January 31, 2016	
Street Crisis	Community members	November 30, 2020	7 <sup>th</sup> team added May
Response Team	in behavioral crisis &		28, 2022 (EMD on
	requiring well-being		June 22, 2022)
	checks		
			SWRT reconfigured
			March 4, 2023
Street Overdose	Overdose response	August 2, 2021	2 <sup>nd</sup> team added June
Response Team			27, 2022

#### **Community Paramedicine Division Highlights**

- Civic Bridge Application Success: Civic Bridge is a City program which connects private-sector volunteers and/or academics with City agencies to work together part-time over 16 weeks on a specific project. More information can be found here: sf.gov/civic-bridge. The CP Division applied seeking to 1) update our EMS-6 logic-model and operations process map and 2) iterate our EMS-6 reporting & performance metrics. The latter goal will also seek to satisfy and improve new state reporting requirements for community paramedicine frequent utilizer programs. The Mayor's Office of Innovation reported our application was successful. We will be matched shortly with a private partner and look forward to reporting on the continued program development to be accomplished in the months ahead.
- **SFPD Captains Meeting:** Section Chief of CP Operations April Sloan met with SFPD Captains at their monthly meeting on December 17<sup>th</sup> to discuss a recent SFPD Department Notice to front-line officers that included updated SCRT special-call criteria. Chief Sloan will attend Mission Station line ups in early January to continue to inform officers and answer questions.
- **Portland Information Sharing:** On December 13<sup>th</sup>, Section Chief of Administration Michael Mason met with Portland, Oregon Fire Department & City officials who are seeking insights into our program design and development.
- State Senate Bill 43: Section Chief Sloan, following instructions issued from a Mayoral Directive on October 10<sup>th</sup>, has been working to aggregate and identify individuals who may be eligible for conservatorship under new criteria set forth in state senate bill 43 ("SB 43"). In the context of involuntary mental health holds (aka 5150s), SB43 expands the definition of gravely disabled to include individuals who may be gravely disabled due to substance use disorder. Chief Sloan has been working closely with EMS-6 Captain Ishikawa to identify and document high-utilizers who may meet this criteria. Additionally, Chief Sloan. in coordination with Department Medical Dr. Lacocque. has been developing training for all community paramedics to update them on the new criteria. SB43 takes effect January 1, 2024.
- **Tenderloin Joint Field Operations:** Acting Community Paramedic Captain Seamus O'Donnell, serving as an incident commander leading Joint Field Operations (JFO) in the Tenderloin, successfully placed an individual in a tiny cabin. The client, a 58-year-old female, has been long-term unsheltered in the

Tenderloin. Captain O'Donnell outreached the individual over many weeks and successfully secured a tiny cabin – a form of shelter the client was open to accepting. The client required extensive mental health and logistical support during the transition.

 ASTRID Cross-Departmental Workshop: ASTRID is an effort supported by the Mayor's Office of Innovation to link and integrate cross-agency data to give our providers and managers greater insight into our clients' needs, program outcomes, and performance measures (All Street Outreach Integrated Datasets). Section Chief of Administration Michael Mason attended a half-day workshop at City Hall on December 19<sup>th</sup> with representatives from the Department of Emergency Management, Department of Public Health, and Department of Homelessness and Supportive Housing to give feedback, product design, and suggest deliverable priorities to the project management team.

#### EMS-6

Operational period: 12/1/2023 – 12/30/2023

Total encounters: 208

Average encounters per day: 6

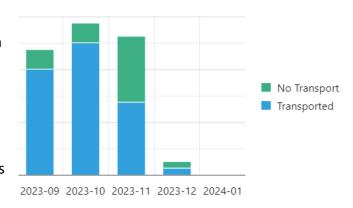
Utilization changes of top 20 utilizers engaged by EMS-6 from month before the operational period to

current: -68%

Encounter Type*	Number
Case Conference	0
Conservator Show of Support	0
Phone Consult	87
911 System Contacts	121
Total	208

#### **EMS-6 Successes & Challenges:**

Top High-Utilizer Connected to Mental Health
 Care: EMS-6 Captain Chris Couch responded to a
 911-activation from a known high-utilizer. The
 individual, a housed 57-year-old male, had 74
 911 activations in the preceding three months,
 58 of which resulted in transport to a hospital.
 The EMS-6 team had been following the client
 closely with 45 documented phone consultations
 and field encounters in the same time frame.



On scene, Capt. Couch assessed the client, spoke directly with a mental health urgent care clinic, created a plan to contract for safe behavior, and coordinated a wheel-chair lift equipped SCRT unit to support transport. Capt. Couch remained with the client to administer a covid test to allow admission to the mental health care facility.

#### SCRT

Operational period 12/1/2023 – 12/31/2023

Total Calls for Service: 1140 Average Response Time: 17.21 Average on Scene Time: 49.41

#### **Disposition All Calls for Service**

Non-ambulance transport to non-ED resource	214	18.77%
Ambulance transport to ED	194	17.02%
Remained in the community	519	45.53%
Unable to Locate & Walked Away	213	18.68%
Total	1140	100.00%

#### **Disposition Engaged Individuals Only**

Non-ambulance transport to non-ED resource	214	23.09%
Ambulance transport to ED	194	20.93%
Remained in community	519	55.99%
Total	927	100.00%

#### 5150

Grave disability	11
Danger to Self	10
Danger to Others	4
Total*	21

<sup>\*</sup>As individuals may be placed on a hold for multiple reasons the total may be greater than the sum

#### **Police Presence on Scene**

		Percent of total calls for service (1140)
PD On Scene Prior to Arrival	11	0.96%
PD requested by SCRT	2	0.18%
SCRT requested by PD	17	1.49%
Total Incidents with PD present on scene	30	2.63%

#### **SCRT Successes & Challenges:**

- Unsheltered Families Connected to Emergency Housing: The Division continues to be called to support incidents where unsheltered families are encountered by Department personnel. We had two such incidents this month that were notable:
  - On 12/20, T/Division 3 Chief Winn activated EMS-6 to report an unsheltered family had selfpresented at Station 7. SCRT4 was requested to support (Community Paramedic Hare and EMT Hobbs). The family consisted of a mother, father, a 7-year-old and 5-year-old twins. The family was from Mexico and had been living in their vehicle for the past week. After medical

- and social needs were assessed, SCRT3 transported to a compass access point for housing assistance. There they were informed they needed to enroll in the school district before they could be eligible for emergency housing assistance. The SCRT unit drove the family to SFUSD offices just prior to their closing to enroll the three children, an emergency housing voucher was subsequently issued, and the family was transported to a local motel. The incident spanned several hours, required persistent advocacy from SCRT & EMS-6 members, and coordination across multiple City and state agencies.
- o On New Years Eve (12/31) at 7pm, CP5 Community Paramedic Captain Andrews & SCRT3 staffed by Community Paramedics Darawali and Sanchez Molina were dispatched to Fire Station 3. On arrival they found a family of three individuals (mother 25, father 24, son 3) who were recent immigrants from Venezuela. They had run out of funds and goodwill from others and were without shelter or housing. For several hours, and with the aid of our translation phone line, Captain Andrews and the crew members worked extensively with HSH resources to attempt to find placement, but due to the holiday, staffing shortages, and the inclusion of a minor in the group, no shelter resources were available. Private funds were used to shelter the family overnight. The next morning, Urgent Accommodation Voucher (UAV) program staff contacted day shift Captain Chatham, who re-engaged the family and coordinated their emergency placement at a local motel.

#### SORT

Operational period 12/1/2023 – 12/31/2023

Calls for Service: 117
Suboxone Starts:

• 1 SORT

- 130KI
- 1 SCRT
- 6 SFFD Ambulances

#### **Disposition All Calls for Service**

Non-ambulance transport to non-ED resource	2	1.71%
Ambulance transport to ED	78	66.67%
Remained in the community	24	20.51%
Unable to Locate & Walked Away	13	11.11%
Total	117	100.00%

#### **Disposition Engaged Individuals Only**

Non-ambulance transport to non-ED resource	2	1.92%
Ambulance transport to ED	78	75.00%
Remained in community	24	23.08%
Total	104	100.00%

#### **SORT Successes & Challenges:**

• **EMS Bridge Learning Collaborative:** Community Paramedic Richard Platt shared knowledge and insights on December 19<sup>th</sup> at a virtual state-wide learning collaborative designed to increase

- provider knowledge around buprenorphine and overdose prevention strategies. CP Platt, a strong member of SORT, shared his clinical experience as a pre-hospital Suboxone (buprenorphine) provider with EMS and clinical overdose prevention champions in attendance.
- Continued Data Sharing & Client Follow-up: In December, 72 referrals were made from CP Division teams to the POET follow-up team (Post Overdose Engagement Team). These referrals include client demographics, hospital or alternate destination information, and pre-hospital Suboxone administration. Referrals are sent to POET daily from the prior 24-hour period, as well as imported into the City's health record system, EPIC. We are continuously working with our DPH partners to improve our data sharing and client follow-up.

# San Francisco Fire Department EMS and CP Divisions

# **Acronyms/Abbreviations/Terms**

5250	14-day hold placed after a 5150	CP
800B	Police code for "report of mentally disturbed person", B priority	CP
	(non-violent, no weapon)	
910B	Police code for "check on wellbeing", B priority (non-violent,	CP
	no weapon)	
AB1544	CA State Assembly Bill 1544 codifies Community	CP
	Paramedicine into the CA Health & Safety Code	
ABC's	Airway, Breathing, Circulation	Training
ACLS	Advanced Cardiac Life Support	Training
ADU	Acute Diversion Unit	CP
AED	Automatic External Defibrillator	Training
ALS	Advanced Life Support	MCI/Training
AMA	Against Medical Advice	Operations
Amb	Ambulance	Operations
AMS	Altered Mental Status	Training
AOS	Arrived on Scene	Operations
AOT	Assisted Outpatient Treatment (Laura's Law)	CP
APS	Adult Protective Services	CP
ASA	Aspirin	Training
AUD	Alcohol Use Disorder	CP
BLS	Basic Life Support	MCI/Training
BP	Blood Pressure	Training
BVM	Bag Valve Mask	Training
CaCl	Calcium Chloride	Training
CAL-MAT	California Medical Assistance Team	MCI
CCP	Casualty Collection Point	Active Shooter
CCP Leader	Casualty Collection Leader	Active Shooter
CDMIN	California Disaster Medical Network	MCI
CDPH	California Department of Public Health	MCI
CECC	Central Emergency Communication Center	Operations
CHF	Congestive Heart Failure	Training
CIT	Crisis Intervention Team (SFPD)	CP
CIWA	Clinical Institute Withdrawal Assessment	CP
СМ	Case Manager	CP
COPD	Chronic Obstructive Pulmonary Disease	Training
СР	Community Paramedic	CP
cows	Clinical Opioid Withdrawal Scale	CP
CP1	ADC CP Division	CP
CP2	Section Chief of Operations, CP Division	CP
CP3	Section Chief of Administration, CP Division	CP
CP5	Field Community Paramedic Rescue Captain	CP
CPR	Cardio-Pulmonary Resuscitation	Training
CQI	Continuous Quality Improvement	Operations
C-Spine	Cervical Spine	Training
D <sub>10</sub> W	Dextrose 10% in water	Training

D <sub>25</sub> W	Dextrose 25% in water	Training
		<u> </u>
D <sub>50</sub> W	Dextrose 50% in water	Training
DEM	Department of Emergency Management	MCI
DKA	Diabetic Ketoacidosis	Training
DMAT	Disaster Medical Assistance Team	MCI
DMORT	Disaster Mortuary Team	MCI
DNR	Do Not Resuscitate	Training
DOA	Dead on Arrival	Operations
DOC	Department Operations Center	MCI
DPH	Department of Public Health	MCI
DPH-OCC	Department of Public Health Office of Care Coordination	CP
DUCC	Dore Urgent Care Clinic – a behavioral health clinic	CP
DX	Diagnosis	Operations
ECG	Electro-Cardiogram	Training
ED	Emergency Department	Training
EDCM	Emergency Department Case Management	CP
EDIE	Emergency Department Information Exchange	CP
EMS	Emergency Medical Services	MCI/Training
EMS1	Assistant Deputy Chief, EMS Division	Operations
EMS2	Section Chief, EMS Operations	Operations
EMS6	Responds to frequent 911 users	Operations
EMS6A	Field Unit Call Sign (Alpha)	CP
EMS6B	Field Unit Call Sign (Bravo)	CP
EMS6C	Field Unit Call Sign (Charlie)	CP
EMS6D	Field Unit Call Sign (Delta)	CP
EMSA	Emergency Medical Services Agency	Operations
EMT	Emergency Medical Technician	Operations
EOC	Emergency Operations Center	MCI
EOP	Emergency Operations Plan	MCI
Epi	Epinephrine	Training
ESF	Emergency Support Function	MCI
ET3	A new reimbursement/billing framework designed to reimburse	CP
	providers for non-ED transports or treat in place scenarios	
ETT	Endotracheal Tube	Training
FEMA	Federal Emergency Management Agency	MCI
FF/PM	Firefighter Paramedic	Operations
G	Gram	Training
GCS	Glasgow Coma Scale	Training
GYN	Gynecological	Training
HazMat	Hazardous Materials Incident	Training
HICT	High Intensity Care Team	CP
HIPAA	Health Insurance Portability and Accountability Act of 1996	CP
	(regulations protecting the privacy and security of certain health	
1107	information)	0.0
HOT	Homeless Outreach Team	CP
HR360	Health Right 360 (a community-based organization)	CP
HSOC	Healthy Streets Operation Center (Mayor's response task force for	CP
LITA	unhoused)	<b>T</b> ''
HTN	Hypertension	Training
I&Q Site	Isolation and Quarantine Site (COVID)	CP

IC	Incident Commander	Active Shooter
ICM	Intensive Case Management	CP
ICS	Incident Command System	MCI
ICU	Intensive Care Unit	Operations
IM	Intramuscular	Training
IN	Intranasal	Training
Ю	Intraosseous	Training
IV	Intravenous	Training
IVP	IV Push	Training
J	Joule (electrical measurement)	Training
JEOC	Joint Emergency Operations Center	MCI
kg	Kilogram	Training
LEMSA	Local Emergency Medical Services Agency	Operations
LOC	Level of Consciousness	Training
lpm	Liter Per Minute	Training
Lt49	Lieutenant, Station 49	Operations
LUCAS	Lund University Cardiopulmonary Assist System (mechanical chest	Operations
	compression device)	
MAD	Mucosa Atomizer Device	Training
MAP	Managed Alcohol Program	CP
MAT	Medication-Assisted Treatment	CP
max	Maximum	Training
mcg	Microgram	Training
MCI	Multi-Casualty Incident	MCI
ME	Medical Examiner	Operations
meds	Medications	Training
mEq	Milliequivalent	Training
mg	Milligram	Training
MGS	Medical Group Supervisor	MCI
MHOAC	Medical/Health Operational Area Coordinator	MCI
min.	Minute	Training
MI	Myocardial Infarction	Training
ml	Milliliter	Training
MMRT	Mobile Medical Response Team	CP
MOU	Memorandum of Understanding	Operations
MVA	Motor Vehicle Accident	Operations
NDMS	National Disaster Medical System	MCI
NIMS	National Incident Management System	MCI
NPA	Nasopharyngeal Airway	Training
NPO	Nothing per mouth	Training
NS	Normal Saline	Training
NTG	Nitroglycerin	Training
NTI	Nasal Tracheal Intubation	Training
OA	Operational Area	MCI
OB	Obstetrical Office of Emergancy Complete	Training
OES	Office of Emergency Services	MCI
OPA	Oropharyngeal Airway	Training
OTC	Over the Counter	Training
OTI	Oral Tracheal Intubation	Training
OUD	Opioid Use Disorder	CP

PACC	Post-Acute Community Conservatorship	CP
PALS	Pediatric Advanced Life Support	Training
PDC	Patient Distribution Center	MCI
PDT	Patient Declines Transport	Operations
PEA	Pulseless Electrical Activity	Training
PERRLA	Pupils equal, round, and reactive to light and accommodation	Training
PGO	Public Guardian Office	CP
PHI	Protected Health Information	CP
PM	Paramedic	Operations
PO	By Mouth	Training
POV	Privately Owned Vehicle	Operations
prn	As Needed	Training
PSH	Permanent Supportive Housing	CP
PT	Patient	Operations
PTA	Prior to Arrival	Operations
QRS	Parts of Cardiac Contraction Complex	Training
RAMS	Richmond Area Multi-Services (a community-based	CP
	organization)	
R/O	Rule Out	Training
RC	Rescue Captain	Operations
RC1	Rescue Captain Field Unit 1	Operations
RC2	Rescue Captain Field Unit 2	Operations
RC3	Rescue Captain Field Unit 3	Operations
RC4	Rescue Captain Field Unit 4	Operations
RC49	Rescue Captain, Station 49	Operations
RC5	Rescue Captain Field Unit 5	Operations
RDMHC	Regional Disaster Medical/Health Coordinator	MCI
RDMHS	Regional Disaster Medical/Health Specialist	MCI
RGS	Rescue Group Supervisor	Active Shooter
RIS	Rapid Intoxication Scale	CP
RMM	Rescue Medical Manager	Active Shooter
ROI	Release of Information	CP
ROSC	Return of Spontaneous Circulation	Operations
RTF	Rescue Task Force	Active Shooter
SBP	Systolic Blood Pressure	Training
SCRT	Street Crisis Response Team	CP
SEMS	Standardized Emergency Management System	MCI
SFFD	San Francisco Fire Department	MCI
SFPD	San Francisco Police Department	MCI
SGA	Supraglottic Airway (airway device)	Operations
SIP Site	Shelter in Place Site (COVID)	CP
SL	Sublingual	Training
SORT	Street Overdose Response Team	CP
SP	Shared Priority	CP
SPA	Service Provider Agreement	Operations
SQ	Subcutaneous	Training
START	Simple Triage and Rapid Treatment	Operations
SUD	Substance Abuse Disorder	CP
SVT	Supraventricular Tachycardia	Training
SW	Social Worker	CP

SWRT	Street Wellness Response Team	CP
TEMS	Tactical Emergency Services Team	Active Shooter
Title 22	The section of the California Health & Safety Code which pertains to Emergency Medical Services	CP
TKO	To Keep Open	Training
TWUCC	Tom Waddell Urgent Care Clinic Golden Gate Ave	CP
Tx	Treatment	Operations
UOA	Upon Our Arrival	Operations
UTL	Unable to Locate	Operations
V-Fib	Ventricular Fibrillation	Training
V-Tach	Ventricular Tachycardia	Training
WPIC	Whole Person Integrated Care	CP
y/o	Years old	Operations